國立臺灣大學電機資訊學院資訊工程研究所

碩士論文

Graduate Institute of Computer Science and Information Engineering College of Electrical Engineering and Computer Science National Taiwan University Master Thesis

以非監督學習之語義文件向量進行細緻多層面情緒分析 Learning Unsupervised Semantic Document Representation for Fine-grained Aspect-based Sentiment Analysis

傅浩明

Hao-Ming Fu

指導教授:鄭卜壬 博士

Advisor: Pu-Jen Cheng, Ph.D.

中華民國 108 年 7 月

July, 2019

Acknowledgement



I sincerely present acknowledgement to my advisor, Pu-Jen Cheng, who guided and aided me in various stages of my research and writing of the thesis. In addition, I am grateful for all the supports and encouragements provided by every member of our lab. Thanks for everything you have done.

中文摘要



文件的向量表達方式在自然語言處理的許多應用上扮演核心角色。尤其,以 非監督學習所得到的一般性向量表達在這些應用中更是一大助益。在實務上,情 緒分析是一個縱使困難,卻被認為非常語意層面的的應用,也因此常被用來當作 檢測向量品質的工具。目前以非監督方式學習文件向量的方法主要可分為以下兩 類:序列式的,他們直接把字彙間的排列順序納入考慮,以及非序列式的,他們 不直接考慮字彙間的順序。然而,他們各自都有各自的問題仍待解決。在這篇論 文中,我們提出一個模型,可以同時解決這兩種主要方法所面臨的難處。實驗證 明我們所提出的方法在常見的情緒分析和同時考量多層面的細緻情緒分析上,都 遠遠優於現有的最佳方法。

ABSTRACT



Document representation is the core of many NLP tasks on machine understanding. A general representation learned in an unsupervised manner reserves generality and can be used for various applications. In practice, sentiment analysis (SA) has been a challenging task that is regarded to be deeply semantic-related and is often used to assess general representations. Existing methods on unsupervised document representation learning can be separated into two families: sequential ones, which explicitly take the ordering of words into consideration, and non-sequential ones, which do not explicitly do so. However, both of them suffer from their own weaknesses. In this paper, we propose a model that overcomes difficulties encountered by both families of methods. Experiments show that our model outperforms state-of-the-art methods on popular SA datasets and a fine-grained aspect-based SA by a large margin.

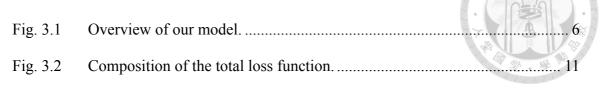
CONTENTS



口試委員	員會審定	定書	#
Acknow	ledgeme	ent	i
中文摘要	ББ		ii
ABSTRA	АСТ		iii
CONTE	NTS		iv
LIST OF	FIGUE	RES	vi
LIST OF	TABL	ES	vii
Chapter	1 Iı	ntroduction	
Chapter	· 2 R	Related Works	
Chapter	·3 0	Our approach	5
3.1	Over	rview	
3.2	Arch	hitecture	7
	3.2.1	model	7
	3.2.2	Sentence encoders	9
3.3	Train	ning	9
	3.3.1	Context loss	9
	3.3.2	Document loss	
	3.3.3	Total loss	
3.4	Infe	rence of document representation	
Chapter	·4 E	Experiments	
4.1	Sent	timent analysis	
	4.1.1	Dataset	

	4.1.2	Experiment design	X 17	12
	4.1.3	Results and discussion	*CR-9	.14
4.2	Aspe	ect-based sentiment analysis	7	15
	4.2.1	Dataset and Experiment design	2. ¥	15
	4.2.2	Results and discussion		. 16
Chapter	r 5 C	onclusions		18
REFER	ENCE			19

LIST OF FIGURES



LIST OF TABLES



Table 2.1	Research map of our work
Table 3.1	Structure of sentence encoders
Table 4.1	The location of comparative models in our research map
Table 4.2	Sentiment analysis results on IMDB dataset in accuracy (%) 14
Table 4.3	Results of aspect-based sentiment analysis on Beeradvocate dataset

Chapter 1 Introduction



An informative document representation is the key to many NLP applications such as document retrieval, ranking, classification and summarization. Learning without supervision reserves generality of learned representation and takes advantage of large corpus with no labels.

There are two families on learning document representation without supervision: Sequential and non-sequential models. The former takes ordering of words into consideration when processing a document, often with sequential architectures such as RNN. The effectiveness of these models drops significantly when the text being processed gets much longer than a sentence. Consequently, simpler models from non-sequential family often outperforms sequential ones on the task. However, semantic meaning is intuitively lost when ordering of words is discarded.

For instance, consider these two reviews on beer: "I love the smell of it, but the taste is terrible." and "This one tastes perfect, but not its smell." Obviously, for models discarding the order of words, recognizing which aspect each sentimental word "love", "terrible", "perfect", "not" refers to is not possible.

The overall sentiment of the reviews cannot be well captured either without aspect separation. That is because an overall sentiment can be viewed as a combination of individual aspects weighted by their importance. The best a non-sequential model can do with a mixture of sentimental words without knowing importance of each of them is a rough average.

countered by both

In this paper, we propose a model that overcomes difficulties encountered by both sequential and non-sequential models. Our model is tested on widely used IMDB sentiment analysis dataset and the challenging aspect-based Beeradvocate dataset. Our results significantly outperform state-of-the-art methods on both datasets.

Chapter 2 Related Works



Non-sequential methods range widely from early Bag-of-Word model and topic models including LDA to more complex models such as Denoising Autoencoders, Paragraph Vectors and doc2vecC. Sequential methods emerge quickly in recent years thanks to the development of neural networks. Models for text sequence representation include Skip-thoughts, a sentence level extension from word level skip-gram model, and many other CNN or RNN based methods.

Modeling a document as a group of sentences is not a new idea, but an effective design to learn without supervision under this framework is yet to be done. The closest work to our model should be doc2vecC and Skip-thoughts Vectors. Our model is similar to doc2vecC in the way that our model represents a document by averaging embedding of sentences in it, while doc2vecC averages embedding of words in the document. Besides, both doc2vecC and our model explicitly use mean of embedding during training to assure a meaningful aggregation of embedding vectors. Our model is similar to Skip-thought Vectors in the way that both models try to capture relations between adjacent sentences. Skip-thought Vectors chooses a generic prediction model, while our model projects sentences into a shared hidden space and learn meaningful features by managing relations of sentences in the space.

	Long text (documents)		Short text (sentences)	
Sequential Non- sequential		Sequential	Non- sequential	
Supervised	Hierarchical model	Word embedding average	RNN, CNN	Bag-of-words
Unsupervised	Denoising Autoencoders, Here We Are!	doc2vecC, LDA	BERT, skip-thought	Bag-of-words autoencoder

Table 2.1 Research map of our work.

Related fields and tasks are classified in the table. Our work is placed in the marked

block.

Chapter 3 Our approach



Given a document *D* composed of n sentences $[s_0, s_1, ..., s_n]$ in order, our goal is to obtain a vector representation v_D for the document. Note that [...] stands for an ordered list in the rest of this paper.

3.1 Overview

Figure 1 is an overview of our model. The purpose of the model is to obtain a vector representation for document *D* in an unsupervised manner. We update variables in the model by training it to predict a target sentence among some candidate sentences given its context sentences. The context sentences are defined by *k* sentences on each side of the target sentence s_t . Namely, $S_{cntx} = [s_{t-k}, ..., s_{t-1}, s_{t+1}, ..., s_{t+k}]$.

Besides the target sentence, r negative samples are coupled with each target sentence s_t . The model will calculate a probability distribution over these r+1 candidate sentences to make prediction. We refer to the list of candidate sentences as $S_{cdd} = [s_t, s_{negl}, ..., s_{negr}]$. The model will output r+1 scalars, corresponding to each sentence in S_{cdd} . These scalars are referred to as logits of the sentences. A higher logit indicates a higher probability is distributed to the sentence by the model. Logit of the target sentence s_t is denoted as l_t and logits of negative samples s_{negl} , ..., s_{negr} are denoted as l_{negl} , ..., l_{negr} .

According to Mikolov et al., with those logits given, optimizing the following loss function will approximate optimizing the probability distribution over all possible sentences in the world:

$$loss = -log(\sigma(l_t)) + \sum_{i=0}^{r} log(\sigma(l_{neg_i}))$$
(1)

Applying negative sampling, a softmax function is not literally operated while a distribution over infinite number of all possible sentences in the world is optimized. After the model is trained this way, it can be used to calculate a vector representation for a document.

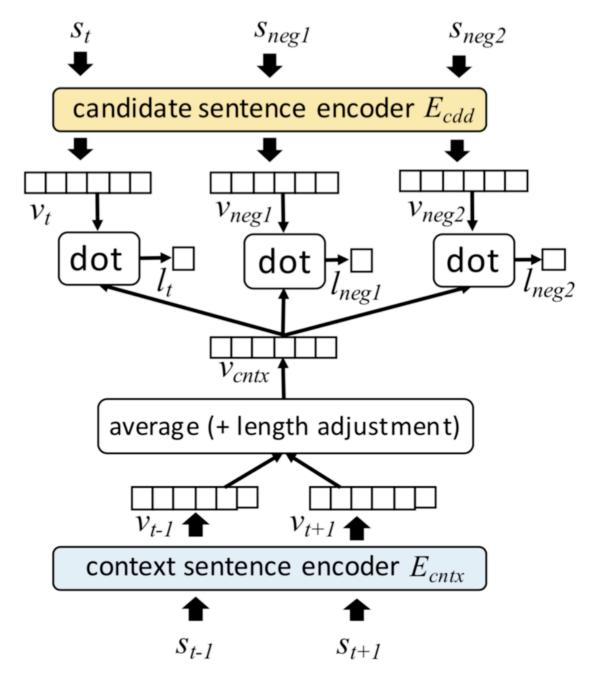


Fig. 3.1 Overview of our model.

In the figure, number of context sentences on each side is 1 and number of negative samples r is 2. Context sentences s_{t-1} , s_{t+1} are fed to the model from the bottom. The target sentence s_t and negative samples s_{neg1} , s_{neg2} are fed from the top. Logit of the target sentence l_t and negative samples l_{neg1} , l_{neg2} are obtained in the middle. These will

be used to calculate the loss.

3.2 Architecture

3.2.1 model

As illustrated in Figure 1, we use sentence encoders to encode a sentence into a fixed-length sentence vector. Two sentence encoders are used in the model, the context encoder E_{cntx} and the candidate encoder E_{cdd} . Sentences in S_{cntx} are encoded into sentence vectors $V_{cntx} = [v_{t-k_0}, ..., v_{t-1}, v_{t+1}, ..., v_{t+k}]$ by E_{cntx} . Those in S_{cdd} are encoded into a target sentence vector v_t and negative samples vectors $V_{neg} = [v_{neg1}, ..., v_{negr}]$ by E_{cdd} . To merge information captured by each sentence vector in V_{cntx} into a single context vector, vectors in V_{cntx} are element-wise averaged. The obtained context vector is called v_{cntx} .

 v_{cntx} will go through a process called length adjustment except when calculating L_{cntx} in Section 3.3.1. Length adjustment process will normalize v_{cntx} and lengthen it to the average length of sentence vectors which are used to obtain v_{cntx} itself. The process is as follow:

adjusted
$$v_{cntx} = \frac{v_{cntx}}{length(v_{cntx})} \times \frac{\sum_{v_i \in V_{cntx}} length(v_i)}{size(V_{cntx})}$$
 (2)

where length(x) denotes 12 norm of x and size(y) denotes number of elements in y. This

process solves the length vanishing problem of element-wise averaging many vectors.

Now, we have a single vector v_{cntx} containing unified information from context sentences. If the sentence vector of a candidate is similar to v_{cntx} , it is probability the sentence to be predicted. Similarity is evaluated with inner product. So, v_{cntx} will dot with the target sentence vector v_t and negative sentence vectors in v_{neg} to obtain a logit for each of them. Logit of the target sentence is called $l_t = dot(v_{cntx}, v_t)$ and logits of negative samples are called $l_{negl}, \ldots, l_{negr}$, where $l_{negi} = dot(v_{cntx}, v_{negi})$.

With these logits, the loss can be calculated with Equation (1).

Layer type	parameters			
Output Layer	a fixed-length sentence vector.			
Dropout	dropout rate 0.5			
Fully connected	100 nodes			
Fully connected	1024 nodes with ReLU			
Global average pooling				
Max pooling	size 2 with stride 2			
Convolutional	256 filters with size 2			
Convolutional	256 filters with size 2			
Max pooling	size 2 with stride 2			
Convolutional	256 filters with size 2			
Convolutional	128 filters with size 2			
Word embedding table	embedding dimension 100			
Input Layer	a sentence.			

Table 3.1 Structure of sentence encoders.

For consistency with Figure 1, first layer is placed at the bottom and the last layer at the

top.

3.2.2 Sentence encoders

 E_{cntx} and E_{cntx} have the same structure, as elaborated in Table 1. Nevertheless, they do not share variables except the word embedding table. This allows a sentence to be represented differently when playing different roles. We choose convolutional networks for sentence encoders for its simplicity and efficiency of training. Note that a global average pooling layer is placed on top of convolutional layers to form a fix-length vector for sentences of variable length.

3.3 Training

During training, a list of sentences $s_D = [s_0, s_1, ..., s_n]$ from a single document D is fed to the model as a single training sample. The total loss to be minimized, L_{total} , is the weighted sum of two terms: the context loss L_{cntx} and the document loss L_{doc} . The model is then trained end to end by minimizing L_{total} .

3.3.1 Context loss

For each sentence in s_D , k sentences before and k sentences after the target sentence are given in S_{cntx} as context sentences. Besides this, randomly selected negative samples $s_{neg1}, \ldots, s_{negr}$ are selected from sentences in other documents in the dataset. Length adjustment process is not applied when calculating context loss. Target sentence logit l_t and negative sentences logits $l_{neg1}, l_{neg2}, \ldots, l_{negr}$ are obtained and used to calculate L_{cntxt} with Equation (1). The context loss L_{cntx} is defined by averaging losses from each sentence in s_D except the first k and the last k sentences for incomplete context sentences.

$$L_{cntx} = \frac{\sum_{i=k+1}^{n-k} L_{cntx_i}}{n-2k}$$
(3)

where L_{cntx} is the context loss of a single target sentence.

3.3.2 Document loss

For document loss, there are only two differences from context loss: 1) length adjustment process is applied on v_{cntx} . 2) all the sentences in S_D , including the target sentence s_t itself, are regarded as context sentences for each target sentence. Consequently, each sentence in S_D can be used as target sentence.

The document loss L_{doc} is defined by averaging losses from all the sentences in the document:

$$L_{doc} = \frac{\sum_{i=1}^{n} L_{doc_i}}{n} \tag{4}$$

3.3.3 Total loss

The total loss is the weighted sum of context loss and document loss. A hyper-parameter α is used to assign weights. Total loss L_{total} is obtained by:

$$L_{total} = \alpha \times L_{cntx} + (1 - \alpha) \times L_{doc}$$
(5)

 L_{total} is then minimized to update model variables. In particular, L_{cntx} and L_{doc} are responsible for capturing local and global relations among sentences respectively. L_{doc} also guarantees an effective aggregation for sentence vectors.



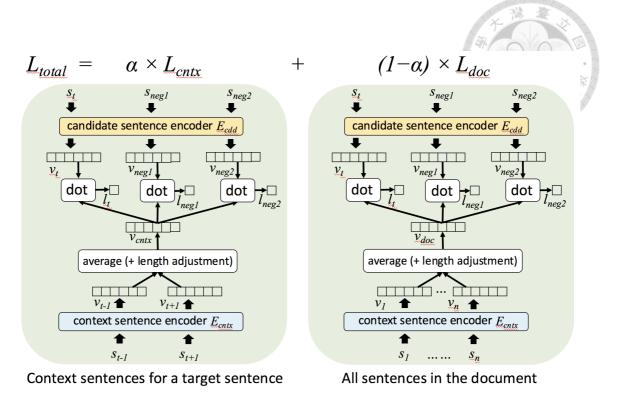


Fig. 3.2 Composition of the total loss function.

Each loss term is obtained from the same model structure but different input. The weights of the terms are assigned by a hyper-parameter α .

3.4 Inference of document representation

For a document D, its representation is the length adjusted average of sentence vectors from all sentences in it. No extra training is needed for new documents seen for the first time. Notice that it is exactly the context vector v_{cntx} used for calculating L_{doc} . It is explicitly used during model training on purpose. This leads the model to learn sentence vectors that can be effectively aggregated by average. Also, the aggregated representation is guaranteed to be informative since it is also learned during training.

Chapter 4 Experiments



We first test our model on the widely used IMDB review dataset for SA. To go further, we test our model on the Beeradvocate beer review dataset for aspect-based SA. This dataset challenges document representations with much more fine-grained SA.

4.1 Sentiment analysis

4.1.1 Dataset

We use IMDB review dataset in this sentiment analysis experiment. The dataset consists of 100k movie reviews. 25k of the data are labeled for training and another 25k are labeled for testing. The rest 50k reviews are unlabeled. Both training and testing data are balanced, containing equivalent number of reviews labeled as semantically positive and negative.

4.1.2 Experiment design

We follow the design of Chen to assess our model under two settings: use all available data for representation learning or exclude testing data. Both of them make sense since representation learning is totally unsupervised. After model training, a linear SVM classifier is used to classify learned document representation under supervision. The performance of the classifier, evaluated by accuracy, indicates the quality of learned representation.

We compare our model with intuitive baseline methods including Bag-of-Words, Word2Vec+AVG and Word2Vec+IDF, word-embedding based method like SIF, sequential models including RNN language model, Skip-thought Vectors and WME, and non-sequential models including Denoising Autoencoder, Paragraph Vectors and Doc2vecC. Representative models from both sequential and non-sequential families along with some intuitive baselines are compared with.

We use a shared word embedding table of 100 dimensions and train it from scratch. Dimensions of learned document representation are set as 100, which can be inferred from the outputs of sentence encoders. Dropout rate is 0.5 and α is tuned to be 0.7.

	Long text (documents)		Short text (sentences)		
	Sequential Non-sequential		Sequential	Non-sequential	
Supervised	Supervised Hierarchical Word embedded model average		RNN, CNN	Bag-of-words	
Unsupervised	Denoising Autoencoders, WME, Here We Are!	doc2vecC, LDA, Word2Vec+AVG, Word2Vec+IDF, Bag-of-Words, Paragraph Vectors	BERT, skip-thought, RNN-LM	Bag-of-words autoencoder, SIF with GloVe	

Table 4.1 The location of comparative models in our research map.

Comparative models and baseline methods are marked in blue.

			1010101010100 101111111111111111111111
Methods	Extra adv.	Acc.(%)	Acc.(w/o test,%)
Skip-thought Vectors (Seq.)	D, E	-	82.58
SIF with GloVe	Е	-	85.00
RNN-LM (Seq.)	S	86.41	86.41
Word2Vec + AVG	Е	87.89	87.31
Bag-of-Words	D	87.47	87.41
Denoising Autoencoders	-	88.42	87.46
Paragraph Vectors	-	89.19	87.90
Word2Vec + IDF	Е	88.72	88.08
Doc2VecC	-	89.52	88.30
WME (Seq.)	E	-	88.50
Our model (Seq.)	-	92.78	90.83

Table 4.2 Sentiment analysis results on IMDB dataset in accuracy (%).

Extra adv. column marks extra advantages out of experiment settings. D for representation dimension greater than 100, E for external data other than IMDB dataset used, S for supervision by label during training. Methods in the sequential family are marked with (Seq.). Results sources: for WME, for SIF and for others.

4.1.3 Results and discussion

The results are shown in Table 2. Our model considerably outperforms state-of-the-art models. As we discussed, sequential models suffer from long text and non-sequential models lose semantic information for discarding ordering of words. Our model, on the other hand, successfully overcomes the difficulties encountered by both families of methods. Our model considers ordering of words within each single sentence, which is considered the fundamental unit of a concept. At the same time, instead of processing long text at once, pieces of concepts extracted from sentences are effectively aggregated to form a meaningful representation of documents.

4.2 Aspect-based sentiment analysis

Aspect-based sentiment analysis is a more challenging task for document representation. Besides capturing an overall image of a document, detailed information mentioned in only part of the document has to be recognized and well preserved. We test the ability of our model to learn a single representation that includes information from all different aspects. We compare our model with doc2vecC on this task, since it is the strongest competitor in the sentiment analysis experiment without any extra advantage.

4.2.1 Dataset and Experiment design

We choose the Beeradvocate beer review dataset for aspect-based SA task. It consists of over 1.5 million beer reviews; each has four aspect-based scores and one overall score. All the scores are in the range of 0 to 5 and given by the reviewers. The four aspects are appearance, aroma, palate and taste. For a fair comparison with the SA experiment, we only use the first 500k reviews of the dataset.

To follow the settings of the SA experiment, we reassign labels to each aspect to simplify it to a binary classification task. A review is labeled as positive/negative on a certain aspect if its score on the aspect is not lower/higher than 4.5/3.5. For each aspect, we construct two pools of positive and negative reviews respectively. We randomly select 50k samples from each pool. The selected data are split in half for training and testing. Now we have 50k balanced data for training and 50k data for testing for each aspect.

In this experiment, all available data (500k data used in the experiment) are used for representation learning. For each aspect, a linear SVM classifier will be trained. We use the same parameters as on IMDB review dataset.

Model	Appearance	Aroma	Palate	Taste	Overall
doc2vecC	80.826	82.810	82.500	86.154	82.366
Our model	85.070	86.695	86.795	91.020	87.280

Table 4.3 Results of aspect-based sentiment analysis on Beeradvocate dataset.

Reported numbers are accuracy (%).

4.2.2 Results and discussion

Results of the experiment are shown in Table 3. Our model far outperforms doc2vecC on every aspect-based classification tasks including overall. The results indicate that information of all aspects is better captured and stored in a single vector learned by our model. It also illustrates the generality of our model to perform well on different aspects and tasks with different difficulties.

We notice that even though doc2vecC does not explicitly consider ordering of words, it still achieves an acceptable accuracy on aspect-based classification. This may be caused by the fact that many words used in the reviews are aspect-related on its own. For instance, ``delicious" is a strongly taste-related word that is useful for aspect-based sentiment analysis even without knowing its context.

Surprisingly, we find in experiments that performance of our model is hardly sensitive

to any of the hyper-parameters except α . We tuned α in the range between 0 and 1 and picked 0.7. We find the value generalizable to different tasks and datasets. As for other hyper-parameters, we find the model insensitive to them in a wide range. That is why we use exactly the same parameters on both IMDB and Beeradvocate datasets. This observation indicates the effectiveness as well as robustness of our model design.

Chapter 5 Conclusions



Experimental results show that our model outperforms state-of-the-art unsupervised document representation learning methods by a large margin on both classic SA task and its aspect-based variance.

We attribute this improvement to the design of our model that enables it to reserve ordering of words and aggregate sentence vectors effectively at the same time. Splitting long text into sentences avoids the curse of length for sequential models. Aggregation with average is made effective by explicitly using the obtained representation during training.

REFERENCE

[1] Sanjeev Arora, Yingyu Liang, and Tengyu Ma. 2017. A simple but tough-to-beat baseline for sentence embeddings. In ICLR.

[2] Minmin Chen. 2017. Efficient vector representation for documents through corruption. In ICLR 2017.

[3] R.Kiros,Y.Zhu,R.Salakhutdinov,R.Zemel,R.Urtasun,A.Torralba,andS.Fidler. 2015. Skip-thought vectors. In In Advances in neural information processing systems.

[4] Q. V. Le and T. Mikolov. 2014. Distributed representations of sentences and documents. In In ICML, volume 14.

[5] Andrew L. Maas, Raymond E. Daly, Peter T. Pham, Dan Huang, Andrew Ng, and Christopher Potts. 2011. Learning word vectors for sentiment analysis. In ACL.

[6] Julian McAuley, Jure Leskovec, and Dan Jurafsky. 2012. Learning attitudes and attributes from multi-aspect reviews. In In Proceedings of ICDM. IEEE.

[7] T. Mikolov, K. Chen, G. Corrado, and J. Dean. 2013. Efficient estimation of word representations in vector space. In arXiv preprint arXiv:1301.3781.

[8] P. Vincent, H. Larochelle, Y. Bengio, and P. Manzagol. 2008. Extracting and composing robust features with denoising autoencoders. In ICML.

[9] Lingfei Wu, Ian En-Hsu Yen, Kun Xu, Fangli Xu, Avinash Balakrishnan, Pin- Yu Chen, Pradeep Ravikumar, and Michael J. Witbrock. 2018. Word mover's embedding: From word2vec to document embedding. In EMNLP.