

Graduate Institute of Agricultural Economics College of Bio-Resources and Agriculture National Taiwan University Master Thesis

薩爾瓦多吳郭魚產業發展策略研究

Study on Development Strategies of Tilapia Industry in El Salvador

研究生:海赫柏

Student: Herbert Francisco Aguilar

指導教授:雷立芬

Advisor: Li-Fen Lei, Ph.D.

中華民國 104 年 7 月 July 2015

#### Acknowledgements



I would like to express the deepest appreciation to the government of Taiwan, which gave me the opportunity to study here. Immeasurable appreciation and deepest gratitude for the help and support to member of Embassy of El Salvador here in Taiwan, Mr. Jaime Badia who in one way and another have contributed in making this study possible, by facilitating information through members of important organizations in El Salvador.

My gratitude is also extended to Professor Dr. Li Fen Lei for her generous advice, guidance and encouragement throughout my research for this work. Finally, I express the most wholehearted gratitude to my family and parents for their financial aid and lasting support without question. Last but not least I would like to thank my beloved girlfriend Huang Jing Yi for giving me her full support and love.



#### Abstract

Tilapia Aquaculture in El Salvador could play an important role in terms of national economy, job opportunities and food security. This study aims to analyze development strategies for tilapia production in order to maximize and to increase added value to the commercial chain, in a way to increase exports and open new markets worldwide v. The study applies a descriptive macro approach of SWOT analysis and Porter's Diamond model, which are based on secondary data sources.

El Salvador's tilapia industry appeared to have a positive view regarding the natural sources aquaculture aquaculture El and structure. Since in Salvador is a young industry. It is weaknesses in the responses was especially for demand conditions, as well weakness in supporting industry, capital invest, management and administration. The major challenges are to reduce the production cost and conciliate the economic performance to increase the competitive situation of El Salvador tilapia industry. Finally, it is necessary to develop a value chain where different stakeholders coming from private and public sector are involved to become the industry key factors.

Keywords: Tilapia, Strategies, SWOT analysis, Diamond Model, El Salvador, Development



### Table of Contents

Acknowledgements	ii
Abstract	iii
List of Tables	V
List of Figures	vi
Abbreviations	1
Chapter I: Introduction	2
1.1 Background and Motivation of the Study	2
1.2 Objectives of the Study	4
Chapter II: Literature Review	6
2.1 Overview of Tilapia Industry	6
2.2 Global View of Tilapia Industry	7
2.3 Tilapia Industry in Latin America	12
2.4 Tilapia Production and Development El Salvador	16
Chapter III: SWOT Analysis	
Chapter IV Development Strategies	40
4.1 Porter's Diamond Model	40
4.2 Management Strategies	45
4.3 Finance Strategy	53
Chapter V: Conclusions	56
References	

## List of Tables

	List of Tables	V W
Table 2.1.	Top ten Culture tilapia on the world	
<b>Table 2.2.</b>	Distribution of area by farming	
Table 2.3.	Composition of aquaculture, 2001-2003	
<b>Table 3.1</b> .	SWOT Analysis of tilapia Industry in El Salvador	
<b>Table 4.1</b> .	Niche markets for tilapia products	45
Table 4.2.	Projects for technological renovation	48
<b>Table 4.3</b> .	Suggested tilapia presentation with offered quality	51
<b>Table 4.4</b> .	Possible institution that can grant funds for financial support	54
<b>Table 5.1</b> .	Integration of the prioritized projects	56

# List of Figures

	List of Figures	vi With the second seco
Figure 2.1.	Volume and Value of different marine species	
Figure 2.2	Volumes and value of tilapia 1984-2008	8
Figure 2.3.	Aquaculture production of tilapia by continent, 1970-2002	10
Figure 2.4.	Tendency of production in Tilapia 1984 - 2012	17
Figure 2.5	Following we have the lineal projection of imports and Exports in	n USD 2011 -201418
Figure 2.6 F	Exports from El Salvador 2012	
Figure 4.1.	Diagram of Porter's Diamond Model	40
Figure 4.2.	Sustainability chart	41
Figure 4.3.	Interaction of Diamond Model	45

## Abbreviations

AECID	Agencia Española de Cooperación
CAFTCA	Central America Free Trade Agreement
CENDEPESCA	National Center of Fisheries
CIDA	Canadian International Development Agency
FAO	Food and Agriculture Organization
JICA	Japan International Cooperation Agency
KOICA	Korean International Cooperation Agency
NOAA	National Oceanic Aquaculture Administration
MARN	Environment and Natural Resources Ministry
MINEC	Ministry of Economics
OSPESCA	Central America Fisheries and Aquaculture Organization
USAID	US Agency for International Development



### Chapter I



### Introduction

### 1.1 Backgrounds and Motivation of the Study

Aquaculture started in El Salvador in 1962 with the assistance of the FAO in a governmental program, which aimed to promote agricultural diversification. Marine aquaculture started in 1984 with the construction of three shrimp culture farms. Species introduced are: tilapia (Oreochromis mossambicus, O. niloticus, O. melanopleura, O. Hornorum), Chinese carp (Ctenopharyngodon carps, grass *idellus*), silver carp (Hypophthalmichthys molitrix), bigheaded carp (Hypophthalmichthys nobilis), common carp (Cyprinus carpio), black bass (Micropterus salmoide), jaguar guapote (Parachromis managuense), giant river prawn (Macrobrachium rosenbergii), oyster (Crassostrea gigas), and ornamental fish. The native cultured species include the marine shrimp (Penaeus vannamei) and the black mojarra (Amphilophus macracanthus). Marine aquaculture consists mainly of the farming of marine shrimp (Penaeus vannamei) which started around 1982-1984 with a program sponsored by the US Agency for International Development (USAID) and executed by the El Salvador Foundation for Economic and Social Development (FUSADES).

Relevant facts related to aquaculture are: the international cooperation started by the FAO in 1967, and later with the cooperation of the USAID in a programme for training of specialized technicians, the establishment of a research programme on freshwater fish

farming and extension. In 1976 the Canadian International Development Agency (CIDA) supported a project on the evaluation of social aspects of fisheries and aquaculture, and the reintroduction of diverse tilapia species. In 1980 the General Directorate of Fisheries Resources was created, assuming the laws of fisheries and aquaculture through the General Law of Fisheries Activities. Taiwan starts its cooperation introducing Chinese carps and the freshwater prawn. In 1995, with the help of the European Union, the Regional Programme for the Support of Fisheries Development in the Centro American Isthmus (PRADEPESCA Agreement ALA/90/09) was executed. It promoted the formation of staff, refitted aquaculture facilities and infrastructure and strengthened research activities., the legal framework was updated with the promulgation of the General Law on the Management and Promotion of Fisheries and Aquaculture in 2001 while Code of Conduct for Fisheries and Aquaculture was approved in 2004.

Aquaculture yields vary according to the technology used. Thus, intensive tilapia farming attain yields that exceed 10 tonnes/ha; semi-intensive 2.5-5.0 tonnes/ha; and extensive farming in reservoirs produce less than 1.5 tonnes/ha. Yields for marine shrimp farming per hectare are: artisanal, 142kg/ha; extensive, 230kg/ha; semi-intensive, 2 900kg/ha; and intensive, over 6 tonnes/ha (production statistics of the Aquaculture Stations, CENDEPESCA, 2004). The national aquaculture production has increased, from 395 tonnes in 2001 to 1.130 tonnes in 2003, which is equivalent to a 286 percent increment, while total fisheries production has varied from 7.818 tonnes to 13 711tonnes, only a 175.37 percent increment (Annual Fisheries Statistics, CENDEPESCA, 2001, 2002 and 2003). The significant increment in production is due to the farming of tilapia and marine shrimp.

In accordance to the Director of CENDEPESCA an organization for the development of aquaculture, based on the production statistics, imports and exports of Fishery products for human consumption its calculated that in Central America the country that consumes more fishery products is Panama with a 47.7%, followed by Costa Rica and Honduras with 18%, El Salvador Finds itself with 5% of Gross consumption this equals to 11 pounds of fish. In order to contribute to strengthen of tilapia industry, it is worthy to reply the following problems:

- i. In order to meet new challenges and opportunities under current circumstances and the process to devise different development strategies, can this study guarantee a better local and international scenario for the tilapia Industry?
- ii. What are the reasons for undertaking such development strategies and who the ultimate beneficiaries are, and how the benefits of strategies are generated?
- iii. Are the introduction of new aquaculture technologies could be beneficial for increasing production and consumption of Tilapia?
- iv. Would Innovation in tilapia could improve significantly the demand on tilapia

If above questions cannot be solved as soon as possible, local disadvantages in terms of food security, lack of innovation in the area and unemployment will severely influence on sustainable development for the tilapia industry. However, development strategies should be analyzed based on the economic development, environmental conditions and policies of the country related to the industry. This provides a basis for interpreting the result. Includes and observatory approach on previous research works on Tilapia Industry. Assuming that results obtained elsewhere under similar environmental conditions can be replicated locally. This approach is also practical and in many cases, the cost of the experimental units that might be built for demonstration, "if any", is paid by the company willing to take the risk. This way the study helps to gain relevant advantage in relation to those that join later on and introduce new aquaculture technologies using and being based on the demonstration projects raised or analyzed in this document.

### 1.2 Objectives of the Study

This study would like to discuss current dilemma of El Salvador's tilapia industry and try to find a way of how to improve farming techniques production efficiency in order to enhance the competitiveness in the global market Based on Historically events and current situation in the aquaculture area, aquaculture has being a marginal economic activity in the agricultural sector due to a traditionally agricultural attitude in terms of the main economic activity. It was until 2000 that aquaculture policies were formulated in the context of fisheries development. In this study SWOT analysis and Porter's Diamond Model are used to understand role-plays of tilapia industry in El Salvador and to initiate the development strategies.

This research applies a descriptive approach that formulates a qualitative analysis of the data obtained from market analysis from different sources that will help identify opportunities for tilapia management in development strategies. Some of the sources are documents published by FAO, as well as independent researches from other organizations related to Tilapia Culture and development. Reference Contacts in El Salvador from Organization such as CENDEPESCA and OSPESCA contributed to facilitate the information analyzed and gathered about Tilapia industry in El Salvador. As learned from the substantiation of the fish farmer samples, current difficulties were categorized and analyzed. Further, some possible solutions are provided to solve problems in production and marketing obstacles.

Well planned strategies must optimize growth, the execution of this study might help policy makers and Chain developing actors to identify how to increase Tilapia production and diversify production in El Salvador in order to increase share in the international trade revenue and consumption.

Even if it's tried to model their farming activities applying knowledge already gained in more developed areas, such as Brazil, Chile, Ecuador or Mexico, it is reasonable to believe that local demonstration projects for innovative aquaculture activities in Tilapia industry can have a noticeable effect on prospective investors and governmental agencies. Specific objectives are shown as follows:

- i. To examine the industry of Tilapia and its characteristics in El Salvador.
- ii. To analyze the current demand of tilapia
- iii. To propose and analyze developing strategies for El Salvador Tilapia Industry.
- iv. To conduct an analysis of strengths, weaknesses, opportunities, and threats (SWOT) as perceived by producers.

This study is organized in this way: Chapter I introduces the motivation behind this study as well as the objectives. The second chapter introduces the profiles of Tilapia industry at the Global level and in El Salvador as a literature review. The third chapter presents the results of SWOT analysis to tilapia industry in El Salvador. The fourth chapter explains the development strategies based on Diamond model. The last chapter contain summary and conclusion of the study.



## Chapter II

## Literature Review

### Overview of Tilapia Industry

### 2.1 Global Tilapia Industry

Fish and fish products constitute a major source of income, food and recreation in the global economy. Fish products originate from two main modes of production: harvesting of wild fish (marine and freshwater) and aquaculture. Aquaculture now accounts for almost half of total fish supply for human consumption (FAO 2010). The volume and value of different marine species are shown in Figure 2.1.

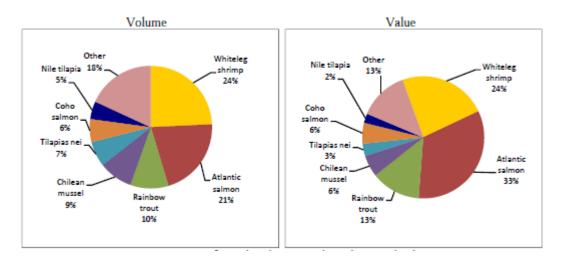


Figure 2.1 Volume and Value of Different Marine Species Source: FAO, 2010

Tilapia is the most widely produced fish in global export aquaculture and second only to carps as the most widely farmed freshwater fishes in the world (Naylor *et al.* 2000). The world harvest of farm-raised tilapia surpasses 800 000 tonnes (FAO 2004). Thapia is grown in more than 75 countries, and China is the leading producer with 706 585 tonnes in 2002, or 47 percent of total world production (FAO 2004). Although a freshwater fish, tilapia can tolerate some salinity and so is hardier than many other breeds. This increases the range of possibilities for culture. Depicted on the walls of Egyptian tombs, tilapia in Biblical times was known as *musht*, Arabic for "comb." More recently known as "St. Peter's fish," it is understood that tilapia (*Tilapia galilaea*) from the Sea of Galilee were used to miraculously feed the multitude. Some attribute the naming of tilapia to Aristotle, from Greek for "distant," a fitting etymology for a globalized fish (FAO Fisheries and Aquaculture Circular No. 1061/3).

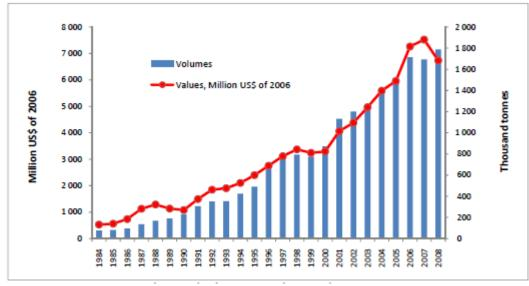


Figure 2.2 Volumes and Value of Tilapia, 1984–2008

Source: FAO, 2008

Culture practices of tilapias in the world are very diverse, perhaps the most diverse among all aquaculture species in the world. It is a group of fish that could be cultured at many desired intensities, thus, appealing to all socio-economic strata, enabling the culture practices to be adjusted to suit their economic capabilities. Oreochromis niloticus is commonly cultured in backyard and/or home garden ponds to supplement the income of poor households as well as provide a fresh source of animal proteins to the family.

In such situations, the cultured stock is often fed with kitchen waste and supplemented by relatively readily available, often low cost agricultural by-products such as rice bran. However, the direct nutritional value of the latter to the stock is not known and in all probability rather low; the inputs act more as a fertilizer.

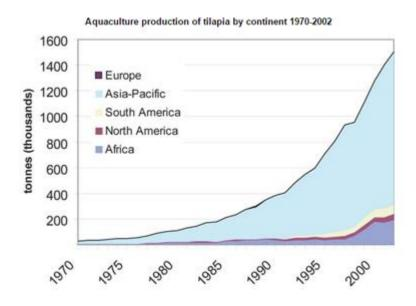
Oreochromis niloticus is cultured in relatively poor quality waters, including: (a) sewage fed ponds (e.g. commercial culture in Calcutta, India) (Edwards. 1990; Edwards et al., 1990); and (b) primary and secondary treated waste effluents (e.g. Egypt) (Khalil and Hussein, 1997). So far, there have not been any reports of detrimental effects of consumption of fish reared in sewagefed farms on human health even as the practice has been in operation since the 1930s (Nandeesha, 2002).

The growth of tilapia culture in Asia and the Pacific however, lagged slightly behind to that of the world. For example, the percent annual increase in tilapia culture in Asia and the Pacific for the 20 (1982 - 2002), 10 (1992 - 2002) and 5 (1997 - 2002) year periods was 12.5 (vs. 12.6), 10.9 (vs. 11.9) and 7.7 (vs. 10.0), respectively. This lower rate of growth in Asia and the Pacific is more a reflection of increased tilapia production in countries such as Egypt, where O. niloticus production increased from 9 000 tonnes in 1980 to 168 000 tonnes

in 2002. Also the rate of growth observed, in all three groups of fish is considerably higher than that witnessed in the sector as a whole (De Silva, 2001b).

Although a number of tilapia species has been introduced into the region, only a small number of these are cultured. Oreochromis mossambicus and O. niloticus are the most widely cultured tilapias in the world. In 15 countries in Asia and the Pacific, only four tilapia species are cultured, dominated by O. mossambicus (five countries) and O. niloticus (10 countries); the later accounts for more than 90 percent of the production and its contribution to aquaculture production has been increasing steadily.

Figure 2.3 Aquaculture Production of Tilapia by Continent, 1970-2002



Source: FAO, 2002

The principal nations in Asia and the Pacific which have adopted tilapia culture are PR China, Indonesia, the Philippines, Thailand and Taiwan. Changes in Tilapia production in these countries indicate that PR China currently accounts for over 70 percent of the region's production, an increase from 39 percent of Asia and the Pacific production in 1988, before the reported rapid increase in Nile tilapia culture in PR China.

This has led to a decreased share of production from the other countries of the region, even when production has exhibited growth.

For example, in the Philippines, the proportional contribution to regional Nile tilapia production was 27% in 1988 and only 10% in 2002, even though production increased from 27 000 tonnes to 104 000 tonnes over the period . Indonesia continues to dominate O. mossambicus culture, accounting for nearly 50 000 tonnes and more than 90 percent of the global total in 2002. Over 60 percent of this production is reported as originating in brackish waters.

#### Table 2.1 Top Ten Culture tilapia on the world

1	970		1980		1990		1995		2000	2	2002
Country	Production (tonnes)	Country	Production (tonnes)	Country	Production (tonnes)	Country	Production (tonnes)	Country	Production (tonnes)	Country	Production (tonnes)
Taiwan POC		Taiwan POC	33 712	PR China	106 071	PR China	314 903	PR China	629 182	PR China	706 585
PR China	5 828	Indonesia	14 901	Philippines	76 142	Philippines	81 954	Egypt	157 425	Egypt	167 735
Egypt	2 500	Philippines	13 214	Indonesia	53 768	Thailand	76 383	Philippines	92 579	Philippines	122 390
Nigeria	2 129	PR China	9 000	Taiwan POC	52 047	Indonesia	74 125	Indonesia	85 179	Indonesia	109 768
Thailand	1 732	Egypt	9 000	Egypt	24 916	Taiwan	46 293	Thailand	82 581	Thailand	100 576
Philippines	1 417	Thailand	8 419	Thailand	22 895	Egypt	21 969	Taiwan POC	49 235	Taiwan	85 059
Israel	1 400	Mexico	6 907	Japan	5 825	Colombia	16 057	Brazil	32 459	Brazil	42 003
Indonesia	1 191	Nigeria	2 952	Mexico	5 000	Brazil	12 014	Colombia	22 870	Lao PDR	26 872
Hong Kong SAR	450	Israel	2 512	Israel	4 795	Malaysia	8 866	Lao PDR	18 928	Colombia	24 000
Mexico	200	Japan	2 392	Sri Lanka	4 500	U.S.A.	6 838	Malaysia	18 471	Malaysia	20 757

Top ten cultured tilapia producing countries/territories in the world, 1970-2002

Source: FAO, 2002

Cultured tilapia became an international commodity relatively recently, when frozen farmed tilapia fillets found their way into the mainstream food services and retail establishments of the American food-chain followed by expansion into Europe (Picchietti, 1996). Initially, frozen fillet imports to America exceeded fresh fillet imports by 30 percent and the author predicted that with time, increasing acceptance of tilapia will eventually outweigh frozen fillet imports. It has been suggested that tilapia would have a place as a generic white fish because of its mild taste and lends itself to industrial preparations better than most other white fish (Picchietti, 1996).

The main export market for cultured tilapia is the United States of America. In 2000, imports of tilapia (whole frozen, fresh and frozen fillet forms) in the United States amounted to 40 553 tonnes valued at US\$ 101 377 853 and has since been increasing steadily. According to Harvey (2001), tilapia imports to the United States of America increased by 394 percent by between 1993 and 2000. The main tilapia exporting countries are Taiwan Province of China, PR China, Ecuador and Costa Rica. Fresh fillet are currently supplied by Ecuador, Costa Rica and Honduras; frozen fillet and whole frozen fish comes from Asia (Vannuccini, 2001). Chinese imports have been increasing almost exponentially over the past few years. Harvey (2001) predicts that PR China will become the leading exporter of tilapia to the United States.

The European market for tilapia is still rather limited; UK is considered to be the major outlet. Vannuccini (2001) reckoned that the main markets in Europe are the big cities where large communities of African, Chinese and Asian communities live. However, an increase in tilapia consumption has been a recent trend also among non-ethnic communities. European markets prefer larger-sized frozen tilapia. There are growing markets for tilapia in Canada, the Middle East and even in a rather sophisticated market such as in Japan (Vannuccini, 2001). In Japan, high quality tilapias are being used for sashimi and as a substitute to sea bream in traditional Japanese cooking.

It is thus evident that tilapias, commonly considered as the poor man's fish, are now beginning to make major entry to the sophisticated markets of the world. It has also become a popular and sought fish after freshwater fish in countries such as the Philippines and Indonesia, replacing milkfish and gourami, respectively. These trends are positive signs for all producers and can potentially influence a significant upsurge in tilapia culture worldwide (FAO,2002).

### 2.2 Tilapia Industry in Latin America

Tilapia farming in the LAC Region started in Mexico in 1970, and quickly reached 10 000 tonnes by 1981 (81 percent from Mexico, and most of the rest from Cuba). In 1996, production surpassed 50 000 tonnes with 26 countries involved. By 2007, production reached 212 000 tonnes, harvested by 25 countries or territories, headed by five nations (Brazil, Honduras, Colombia, Ecuador and Costa Rica) accounting for 90.2 percent of production. Brazil produces about 95 000 tonnes; Honduras and Colombia, around 28 000 tonnes each, and Ecuador and Costa Rica, close to 20 000 tonnes each. The remaining twenty countries, each has a wide range of production with an annual average of about 1 000 tonnes (FAO, 2000).

In Central America By the end of December 2013, Honduras was a top producing country of fresh tilapia fillets with a 41% share, exporting 8 200 tonnes worth USD 65 million in foreign exchange for the year. In the first two months of 2014, Honduras' export volume amounted to 1 832 tonnes, compared with 1 550 tonnes exported during the same period last year (+18.2%). However, prices decreased from USD 7.83 to USD 7.19 per kg.

In the domestic market, the wholesale price for whole tilapia (pounds) in Honduras ranges between USD 1.43 and USD 2.00, as reported by SIMPAH, (Sistema de Información de Mercados de Productos Agrícolas de Honduras). This price is stronger relative to other neighbouring countries; in Guatemala prices vary between USD 1.41 and USD 1.15. FAO

Brazil in 2009 reported a production of 133.000 tons of Tilapia that places it as a mayor producer in Latin America and sixth in the world with a sustainable growth of 14% in the past 5 years. Honduras continues to get the gap being the top exporter of fresh fry in Latin America to EU, mainly by production on red Tilapia. The industry in 2010 reached US\$57.1 million and it finds itself on the top ten products being mainly exported.

It's noticeable, that by this data, the commercialization of Tilapia grows day by day and in Central America, Honduras is the biggest producer. In this neighbor country not only the environmental conditions are in favor for aquaculture, but also the Government joins its development. The daily outputs of 65,000 to 75,000 daily pounds, towards United States talks for itself about the importance in the economic growth (FAO Fisheries and Aquaculture Circular No. 1061/3). The value of aquaculture production in the LAC Region has also evolved rapidly, reaching US\$6 736 million in 2008, and the equivalent of US\$7 175 million of 20064 per year during 2006–2008. The 2006–2008 value represents 8.1 percent of the world farmed production value for that period. The value of aquaculture products in the LAC Region is higher than the value of farmed fisheries products worldwide (8.1 percent versus 2.7 percent in 2006–2008). This clearly indicates that the average value of aquaculture products in this region exceeds that of world products. To share Experiences in the culture of sweet water species such as Tilapia, a group of Aquaculture team of the region gather and participated in an affair of aquaculture production made by the Organización del Sector Pesquero y Acuícola Centroamericano del Istmo Centroamericano (OSPESCA), in conjunction with the Ministry of Agriculture of El Salvador, Through an Organization called CENDEPESCA.

This is really important for the development of Tilapia Culture, because the exchange of knowledge between regions can help to increase the Tilapia Development. In such activities 30 producers attended the meeting, which form part of the regional program of support on political enforcement of fishing and aquaculture (Belize, El Salvador, Guatemala, Honduras, Nicaragua, Costa Rica, Panama and Dominican Republic).

The purpose of this is to develop projects with the objective of duplicate them on a regional scale. El Salvador is the first one to conclude such projects. They said in an Interview that they are satisfied with the regional producers in El Salvador, which are showing commitment and responsibility, this project will generate capital which will allow to create and produce species with more quality in proteins.

The main topics and objectives here are:

- Continuity and transfer of knowledge and Technical assistance.
- Develop eco-tourism.
- Analyze the market.
- Promote the consumption of tilapia trough mouth to mouth.
- Encourage the use of clean technologies.

- Direct support to every organism in each country so this way the producers develop their own tilapia fry and could provide other producers.

The Committee of Ministers of OSPESCA, has been very interested in the strength of concretes actions to emphasize the responsible use of sea resources, those from inland waters and the hydro biological culture, implying harmonic decisions, particularly in those resources that because their condition freely moves in the Central American oceans and in international waters.

### 2.3 Tilapia Production and Development El Salvador

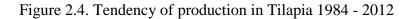
In conditions the production of Tilapia in El Salvador seems favorable for:

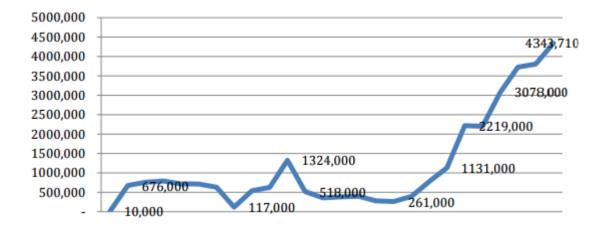
- a) The biggest producer Honduras, in willing to increase its participation in North American market and thrive in the European market. Both markets are oriented by its preference toward products with added value.
- b) For now, Honduras, it is being stimulated by the Salvadoran market and there are noIndications, until this day, that the country is willing to supply the Salvadoran market.

This two conditions have allowed, that the domestic production of El Salvador could be channeled towards Guatemala in a greater percentage. Although, it is of great importance to make a significant development in the local market of tilapia, to increase the levels of local production and as a measure of preparation for any eventualities that may occurred in the Guatemalan market (FAO Fisheries and Aquaculture Circular No. 1061/3).

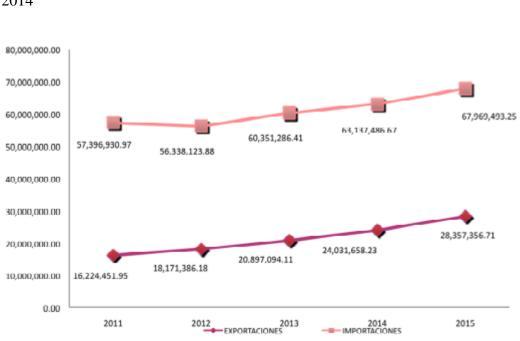
During this last years, aquaculture production has varied substantially, from 395 tonnes 1 130 tonnes. The value of such production increased from US\$ 1.8 to 5.4 million. In terms of volume, the growth of aquaculture has been of the order of 286 percent. The most important cultivated species are the Tilapia (Oreochromis spp), the whiteleg shrimp (Penaeus) vannamei) and the giant river prawn (Macrobrachium rosenbergii).

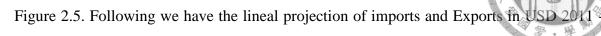
Inside Fish category the main fish produced is Tilapia, which is a specie that each day becomes a popular fish in the region. Inside Central America, Honduras is the leader of exports with 60 million. In the following figure we can appreciate the tendencie of tilapia production in El Salvador from the periods 1984 to 2012.





Source: From FAO database 2012





2014

Source: Central Reserve Bank 2015 (www.bcr.gob.sv)

Three farming systems are mainly used to grow tilapias. The most common one is the farming in earthen ponds with a stocking density of 4-8 fingerlings/m2 and artificial food of 25-32 percent protein. The yields of this farming system are from 5 000–8 000 kg/ha. Extensive farming is practiced in reservoirs and in small production units with stocking densities of 1 to 2 fish per square meters; yields do not exceed 700 kg/ha. Tilapia is also cultivated under intensive systems, either in raceways or in aerated ponds. The average yield is 25 kg/m3. The farming of tilapia in cages is another production practice with an average stocking density of 75 fingerlings per cubic meter.

Three systems are practiced in the production of white-leg shrimp: the most frequent one is the extensive farming with uncontrolled population densities and yields below 430 kg/ha. In the semi-intensive farming, stocking densities vary from 10 to 18 post larvae per square meter; artificial food is used in this system and yields reach 3 000 to 4 000 kg/ha. One farm uses the intensive system with a stocking density of 100 post larvae/m2 (MINEC, 2010 *Desarrollo de la cadena de valor para los productos de acuicultura continental y sus derivados. Modelo productivo para la mipyme acuícola*).

Approximately 500 people are employed in aquaculture, of which 16.5 percent are women. Only the larger businesses employ aquaculture professionals and administrative staff. Overall, tilapia aquaculture generates 234 jobs and shrimp farming generates 228. The Centre of Fisheries and Aquaculture Development, through the Aquaculture Division, has at its disposal human resources and infrastructure in four stations which support producers. Major services provided are training, production assistance, seed supply and assistance for external cooperation and financing for projects.

The total population of the country is 6 874 926 individuals. The consumption of fishery products is estimated at 5.0 kg per inhabitant. The GDP was 15 823.9 million dollars for the year 2004.

During 2004, 229.8 tonnes of tilapia were exported, mainly to the United Status and 177.6 tonnes of white shrimp were exported to China, The Virgin Islands, Japan and Taiwan. The total value of exports was US\$ 2 252 800. Aquaculture contributed with 11 percent or total exports registered in 2003.During 2004, 2 415.83 tonnes of concentrated feeds were imported for aquaculture. Pellet was the most frequent presentation, with levels of 25-32 percent protein. Fresh feeds are not currently used for aquaculture.

The most important problems faced by aquaculture producers are: water quality, the cost of the land, the quality of the seeds, production capacity, and diseases associated to the white leg shrimp, and the effect of the reduction of prices caused by the uncontrolled importation of shrimp. Aquaculture faces economic threats due to the effect of price distortions in the market and the rise of production costs; sanitary threats caused by new diseases; and environmental threats due to pollution.

Strengths arise from public policies that support aquaculture, the accumulated experience in culture, favorable climate conditions, high commercial value and fast growth of the cultured species. There are great opportunities in the association of producers along the chain of value, the opening of new conditions for external trade, the development of new production technologies.

Aquaculture yields vary according to the technology used. Thus, intensive tilapia farming attain yields that exceed 10 tonnes/ha; semi-intensive 2.5-5.0 tonnes/ha; and extensive farming in reservoirs produce less than 1.5 tonnes/ha. Yields for marine shrimp farming per hectare are: artisanal, 142kg/ha; extensive, 230kg/ha; semi-intensive, 2 900kg/ha; and intensive, over 6 tonnes/ha (production statistics of the Aquaculture Stations, CENDEPESCA, 2004). The national aquaculture production has increased, from 395 tonnes in 2001 to 1.130 tonnes in 2003 which is equivalent to a 286 percent increment, while total fisheries production has varied from 7.818 tonnes to 13 711tonnes, only a 175.37 percent increment (Annual Fisheries Statistics, CENDEPESCA, 2001, 2002 and 2003). The significant increment in production is due to the farming of tilapia and marine shrimp.

The availability of professionals in aquaculture is limited to approximately 15 professionals distributed amongst the public sector, universities and the private sector. The

incorporation of the of aquaculture as a subject matter within the syllabus of biology and agronomic engineering careers offered by the University of El Salvador and the National School of Agriculture, as well as the training through Diploma courses offered by the University Matías Delgado, have contributed to the formation of 40 professionals in the field of aquaculture.

Aquaculture generates benefits in terms of direct employment for 509 people of which 16.5 percent corresponds to women distributed in 156 units of production. The skills of staff personnel consist in the management of fishing equipment, sampling and water analysis. Field workers seldom exceed the six years of primary school education; coordination staff generally are technicians with basic education up to technical levels; and managerial staff reach university levels of education.

The units of production are based on community associations, generally linked to external cooperation. Only industrial level companies count with professionals as part of their staff. The distribution of the area by farming type is the following: tilapia in ponds: 48.78 ha (139 ponds); freshwater prawn: 4.75 ha (30 ponds), tilapia in reservoirs: 10.39 ha (27 reservoirs); ornamental fish: 2.09 ha (165 tanks and ponds); marine shrimp: 691 ha; and tilapia in cages 9 056 m3 (122cages).

Tilapia culture, in its various production methods, generates employment for 234 people, freshwater prawn culture generates 34 employments, ornamental fish production generates 13, and marine shrimp culture generates 228 employments. The opportunities for women to participate in aquaculture are greater in the culture of tilapias in cages in which 29 women currently work, and in marine shrimp farming with 55 women currently employed

m2 (MINEC. 2010 Desarrollo de la cadena de valor para los productos de acuicultura

continental y sus derivados. Modelo productivo para la mipyme acuícola).



Ahuachapan	Marine shrimp Tilapia	Ponds	40
			10
		Ponds	6.5
	Tilapia	Canals	0.1
Santa Ana	Tilapia	Canals	1.5
	Tilapia	Ponds	5.0
	Marine shrimp	Intensive pond	37
Sonsonate	Ornamental fish	Ponds	4.9
	Tilapia	Ponds	16.8
La Libertad	Ornamental fish	Tank	1.5
	Tilapia	Cage	3 870 m <sup>3</sup>
San Salvador	Tilapia	Intensive pond	37
	Freshwater prawn	Ponds	2.0
Cuscatlán	Tilapia	Cage	3 836 m <sup>3</sup>
Cabañas	Freshwater prawn	Ponds	2.7
La Paz	Sea shrimp	Ponds	8.2
San Vicente	Tilapia	Reservoir	5.1
			18
			58
			16
			14
			7.0
			4
Usulután	Marine shrimp	Ponds	2
			7.5
			9.3
			5.7
		T T	7.5
			9.8
		T T	8.4
		T T	35
La Unión	Marine shrimp	Ponds	50

. Table 2.2 Distribution of area by farming

Source: Annual Fisheries Statistics, CENDEPESCA, 2000.



It is estimated that the complete process chain of aquaculture production, in marketing, generates employment benefits for 1 200 people.

#### 2.3.4. Farming Systems, Distribution Characteristics

The principal production areas are related to the culture of tilapia in ponds, tilapia in cages and marine shrimp culture. It is estimated that 20 percent of the production units cultivate reversed-male tilapia. There is an extensive distribution of small production units, generally smaller than 0.2 ha.

According to the aquaculture method and the scale of production, aquaculture production units are distributed as follows: 15 production units of tilapia cages, 26 reservoirs for household consumption, 50 small and medium scale units, 1 industrial scale unit; 2 ornamental fish production units, 23 units of fresh water prawns, and 39 marine shrimp farms.

Currently there are two national companies that manufacture feeds for aquaculture. Total manufactured animal feeds in 2004 was as follows: poultry, 333 581 tonnes; cattle, 29 621 tonnes; swine, 11 862 tonnes. The production of feeds for aquaculture is not registered at the General Directorate of Plant and Animal Health (DGSVA, 2005.).

The database of the Registry and Statistics Office of the DGSVA reports that in 2004, 2 415.83 tonnes of feeds for aquaculture were imported: 287.88 tonnes of shrimp feeds from Guatemala and 2 127.95 tonnes of tilapia feeds from Honduras (DGSVA, 2004).

The two most important species cultured in the country are: Nile tilapia (Oreochromis niloticus) and the whiteleg shrimp (Penaeus vannamei).Tilapias are cultivated in all freshwater environments; in cages, in small reservoirs and at an industrial scale. At present, varieties of this species include the grey tilapia, red tilapia and improved varieties for higher meat yields. The production of tilapia has increased since 2001 when 28.86 tonnes were obtained, to 654.1 tonnes at present as a result of the increment in the number of farming units, particularly cages, and the establishment of an industrial scale farm.

The farming of marine shrimp has increased from 363 tonnes to 472.9 tonnes in that same time period as a result of the implementation of external cooperation projects.

At a smaller scale, the production of giant river prawn (Macrobrachium rosenbergii) follows in third place, with a volume of 3.5 tonnes (CENDEPESCA, 2003).

#### Extensive

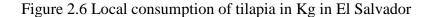
Its main traits are the low stocking densities and the limited management or control of water quality. This system is practiced in the 26 reservoirs used for tilapia farming and in 25 production units of marine shrimp. The stocking densities of tilapia do not exceed 1 to 2 fish per square meter and the yields reach 700kg/ha. In the case of marine shrimp, there are two modalities: in the first one post-larvae are trapped in a tidal pond which has a water intake and walls. Water exchanges are subject to tide levels; fertilizer is used to improve natural food productivity. The stocking density is not predetermined, and yields are of the order of 430 kg/ha. The second modality consists in trapping shrimp brought in by the tides and then keeping it in minimal water exchange conditions until harvest. This is only done during the

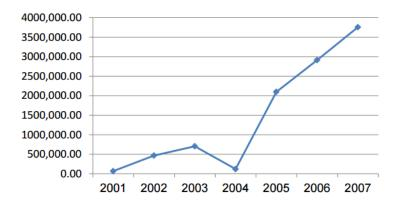
rainy season because this same ponds are used for salt production during the dry season. Yields may reach 142 kg/ha (CENDEPESCA, 2003).



Consumption of tilapia in El Salvador has been noticeable, it has increased for more than half pound per capita in the year 2001 to 2013, and this condition of growth allows to project that the local market has the capacity to absorb the double of its consumption.

For the local direct consumer the price has increased from \$ 2.25 (2002) to \$ 2.75 (2013). In the local market tilapia has a big negative competitor, which is the wild tilapia, that grows in a natural way in continental waters, first of all golfs, this has particular mud flavor which makes sometimes population reject this fish, so the goal of the producers is to take away this negative image. The elaboration of a brand is a good strategy for this. In the following figure we can appreciate the local consumption of tilapia:





Source : IIICA 2013

This system is practiced both for tilapia and the two types of shrimp (marine and freshwater). The stocking densities of tilapia vary from 4 to 8 per square meter; the main source of food is formulated feeds with 25-32 percent protein. The yields of this farming system are of the order of 5 000 to 8 000 kg/ha. Ponds are not aerated and water quality is control exerted by periodic exchanges of water. For freshwater prawns, stocking densities vary from 5 to 8 per square meter and formulated feeds with 28-35 percent are used. The production cycle lasts 6 months, with yields of 2 000 to 3 500 kg/ha. The stocking densities of marine shrimp are 10 to 18 per square meter; hatchery produced post larvae are used and disease prevention measures are put to practice. Production cycles last 3 to 4 months, with yields in the order of 3000to4000Kg/ha.

### Intensive

There are two farms, one for the farming of tilapia and another of marine shrimp, which apply this technology in which the system depends on aerators to maintain high levels of biomass with stocking densities in the order of 75 fingerlings per square meter to obtain yields that exceed 12 tonnes/ha; and in the case of shrimp, 100 post larvae per square meter to obtain yields above 6.4 tonnes/ha. These two farms operate at an industrial scale, vertically integrated adding value by processing their products to gain access to specialized markets. Cage culture is also practiced under this system as stocking densities are of the order of 75 fish per square meter.

Production of aquaculture is presented in Table 2.4.One of the factors that have contributed to the increment of aquaculture production is investments in tilapia and marine shrimp farming. In 2003 tilapia production represented 57.6 percent of the total fisheries production, while marine shrimp production represented 41.6 percent.



Table 2.3	Composition of Aquaculture, 2001-2003

SPECIES	2001			2002	2003 2001010		
SPECIES	Tonnes	US\$ (* 1 000)	Tonnes	US\$ (* 1 000)	Tonnes	US\$ (* 1 000)	
Marine shrimp	363	1 156.5	372.1	1 118.0	472.9	1 899.3	
Marine fish	12	10.9	11.3	10.3	3.8	3.5	
Tilapia	28.8	61.4	405.	863.2	654.1	1 855	
Freshwater prawn	3.0	32.8	4.3	46.8	3.5	44.0	
Tilapia Fingerlings (thousands)	537	14.5	1 012	34.3	9 197	353	
Freshwater prawn post- larvae (thousands)	700	53.8	700	53.8	1 639	68.2	
Marine shrimp post-larvae (thousands)	111 727	639.7	133 410	1 200	50 510	221.2	

Source: CENDEPESCA, 2001, 2002, 2003. Annual Statistics of Fisheries Production.

The supply of aquatic production to markets is carried out by wholesale traders who transport the product from farms to the marketing points. Production is concentrated at the wholesale market La Tiendona from where it is distributed to retail traders of the different public markets. The public market system operates similarly in the cities of Santa Ana and San Miguel. Produce for these markets are under the presentation of whole and fresh.

The other marketing modality is the sale of live fish. A group of producers is invited to participate and concur to a single marketplace which has been previously promoted in different localities. It is estimated that during 2015 approximately 60-70 tonnes of tilapia were sold under this modality, right.

The third practice is the sale of processed fish and shrimp which is distributed to consumers through supermarket chains. The major part of aquaculture produce is sold through public markets.

The Export Centre of the Central Reserve Bank of El Salvador reports that the exports of aquaculture products consisted primarily of tilapia and shrimp. The final destination of fresh tilapia exports was Guatemala; while that of tilapia fillets was the United States of America. Aquaculture produced shrimp is exported to Taiwan and The Virgin Islands. The certification of the products corresponds to the Inoquity Division of the General Directorate of Plant and Animal Health (Ministry of Agricultura and Husbandry). Certification regulations are approved by the National Council for Science and Technology (CONACYT 2010).

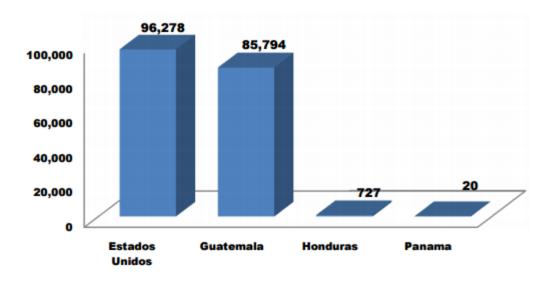


Figure 2.6. Exports from El Salvador of Tilapia 2012

Source: Central Reserve Bank 2012 (<u>www.bcr.gob.sv</u>)

Out of the 156 aquaculture units under production, 90 percent have surface areas under 5 hectares, Now a days this percentage has grown. All tilapia culture cages belong to groups of fishermen or inhabitants of riverine communities alongside reservoirs or inland bodies of water. Total national production for internal consumption of tilapia is 273.7 tonnes. It is noteworthy that the production of small units is destined to neighbouring communities thus contributing to increasing rural consumption levels. The per capita annual consumption of fishery products in the country is estimated to be 5 kg. (PRADEPESCA, 1995).

A noticeable fact is that small ponds (under 0.05 ha) and reservoirs for multiple water usage are being constructed in the central and oriental zones of the country with the support of NOGs and private initiatives. 1 368 families derive direct benefits from these production units: 765 from the culture of marine shrimp, and 603 from tilapia culture (of which 197 correspond to cage culture units owned by community organizations. The General Directorate of Statistics and Surveys indicates that in 2004, 603 305 (19.3 percent) households are in a state of extreme poverty. Most of them are located in zones where the before mentioned reservoirs and small ponds are being built. The contribution of industrial scale aquaculture is reflected in exports, which in 2004 reached 407.4 tonnes with a declared value of US\$2'252.800. This production requires resources such as food, energy, and direct and indirect manpower. The contribution of aquaculture to the Gross Domestic Product is of the order of 0.4 percent, which is not considered to be significant to the national economy (CENDEPESCA. 2005).

The organization responsible for the administrative control of aquaculture is the Fisheries and Aquaculture Development Centre (CENDEPESCA), which depends of the Ministry of Agriculture and Husbandry. Its specific responsibilities are to establish a research and promotion programme for the development of aquaculture, to register all aquaculture production units, to grant permits for aquaculture, to authorize the introduction of new species for aquaculture and to punish the non-fulfillment of the General Law for the Management and Promotion of Fisheries and Aquaculture (Legislative Assembly, 2001).

The Aquaculture Division has two Areas: Generation and Transfer of Technology and Promotion and Extension. The four aquaculture stations of CENDEPESCA: Santa-Cruz Porrillo, Atiocoyo, Izalco and Los Cóbanos belong to this Division. Several private sector aquaculture producer associations have been constituted. The Chamber of Fisheries and Aquaculture (CAMPAC) has a national coverage and groups industrial fishing and aquaculture companies. This Chamber maintains a close liaison with CENDEPESCA because its delegates are members of the National Commission of Fisheries and Aquaculture. This Commission was established by the Law and acts as consultative body. There is also the Aquaculture Association of Atiocoyo formed by tilapia producers and which has promoted the construction of earthen ponds in the Atiocoyo region. Results have been very encouraging since tilapia production has increased three-fold. In the case of marine shrimp aquaculture, the organization SOCOPOMAR groups twenty producers and is currently promoting an external cooperation project for the strengthening the production technology of its members.

Existing laws related to aquaculture are the following: 1) General Law of Management and Promotion of Fisheries and Aquaculture. It is executed by the Fisheries and Aquaculture Development Centre (CENDEPESCA). This law defines concepts, the procedures for accessing to aquaculture and the obligation and duty rights for this activity. The Director General of CENDEPESCA has the faculty to apply it through resolutions. Judicially, it belongs to the field of administrative law.2) Environmental Law. It is applied within the scope of punitive law. It regulates aspects related to the environmental impact of each productive unit. The institution responsible for its execution is the Environment and Natural Resources Ministry (MARN), which also executes the Law of Natural Protected Areas, which regulates the economic activities within fragile areas. It is particularly relevant for aquaculture in state leased areas, amongst which the albino lands of the salty forests stand out, being legally considered as fragile environments and national heritage.<sup>3</sup>) The Law of Plant and Animal Health establishes the procedures and authorizations for the importation and exportation of aquaculture products, in addition to the laws related to the innocuous processing of fisheries products for human consumption. In relation to the same matter, the Health Codex is executed by the Ministry of Public Health.

# Chapter III

# SWOT Analysis

This SWOT Analysis for El Salvador will make possible to make important qualitative data analysis in order to end up with valuable conclusion on factors that determine the development of tilapia industry in El Salvador. In order to minimize the internal unfavorable conditions weaknesses and opportunities were analyzed, and finally the threats and weaknesses will help to reduce the internal and external unfavorable conditions that this industry is currently facing. In response to the problem approach using the data gathered and SWOT analysis we can evaluate that In order to meet new challenges and opportunities under current circumstances and the process to devise different development strategies, this study can give or provide a better local scenario because the ultimate beneficiaries are the families in need of food and the people who needs employment which is the main purpose of this study. The strategies generated integrate all the advantages has in terms of tilapia industry development. As well the introduction of new technologies as proposed in the study can be beneficial for small producers in the industry in terms of increasing production. As well innovation of production and commercialization will give an added value to the final product making a significantly improve in demand. This method has been adapted in order to discuss internal strengths of tilapia industry in El Salvador as summarized in Table 3.1. Historically, aquaculture has being a marginal economic activity in the agricultural sector due to a traditionally agricultural attitude in terms of the main economic activity. It was until 2000 that aquaculture policies were formulated in the context of fisheries development. (Ministry of Agriculture and Husbandry, 2000). At present, the agricultural policy establishes the following actions:

- Institutional, productive and commercial reconversion of the fisheries sector.
- To reconvert productively and commercially industrial fisheries and aquaculture.
- To promote the national consumption of fisheries and aquaculture products.
- To promote innovative aquaculture with new species and technology.
- To create the Fisheries and Aquaculture Warrant Fund.

Institutional planning of aquaculture has evolved from actions based on the operation of aquaculture stations, essentially the production of tilapia fingerlings for restocking of reservoirs, continuing with the adoption of aquaculture technologies of freshwater prawn and marine shrimp, to the introduction of new species (oysters) to begin research on their culture. Institutional planning is oriented to the cornerstones of zone management, production and coverage. In relation to management, proposals have been put forward for the updating of the Aquaculture Registry which at present records only 40 producers and which should also contain a databank on the characterization of their aquaculture practices. Regarding coverage, several strategies have been considered, including the participation of Producer's Associations, NGOs, education and training institutions and external cooperation to assist the largest possible number of producers by means of training and extension on specific themes. To promote the increase in production, actions are oriented to upgrade culture practices, in particular those in which infrastructure is being under-utilized due to the application of extensive and artisanal technology.

### Financing

Except for the actions impelled by the government with the participation of cooperation organizations, there is no governmental plan encompassing a specific allocation for aquaculture development within the ordinary budget. This can be observed in the yearly assignment to CENDEPESCA, which on average does not exceed one million US dollars per year and which is designated namely to salaries and basic services (Ministry of Finance, 2005). In summary, there is no financing for investment allotted by the ordinary institutional budget; neither have external cooperation projects financed investment in aquaculture. However, it should be pointed out that with external assistance, some NGOs do provide support to communities dedicated to small-scale aquaculture, particularly in cages, reservoirs and sea shrimp.

#### Planning

The Office of Policies and Strategies blames the anti-agricultural and anti-rural bias of the macroeconomic policies as part of the internal environment elements which have affected the performance of the agricultural sector, and in consequence fisheries and aquaculture. Even though FAO and EU-sponsored technical documents have been prepared for the development of aquaculture (Salgado, R. 1997; FAO, 1995), the institutional planning does not include strategic actions to prompt aquaculture development, being rather dependent on the financing capability of the State. However there is potential for synergy by channeling the various available sources of resources for the execution of rural development project, support to marketing, small-scale cottage industries, etc.

#### The Market

The increase of cultured tilapia production was affected by low prices and the commercialization structure of the internal market. The introduction of tilapia fisheries in inland waters drove prices down, due mainly to their mud off-flavor, and thus diminished the value and acceptance of cultured tilapia. Prices in the beginning of the 90's did not exceed US\$ 0.50/pound for whole fish.

### The post-war effect

In the decade of the 80's during which war took place in the country, there was no investment in economic activities. This had negative effects, particularly in marine shrimp farming. The peace agreements established the commitment of reinserting ex-fighters in productive activities. Part of this process consisted in their relocation in the salt pans and marshes areas at Jiquilisco Bay. The process of converting salt pans into shrimp ponds and the developing of human skills, -initially supported by the EU-, has taken several years to begin showing positive results. Also, the upgrading of infrastructure for shrimp farming suffered design failures which still affect production yields and the capability to operate facilities effectively.

#### The natural environment

The location of the country in natural disaster occurrence areas and the high levels of vulnerability constitute high risk scenarios that have adversely affected the development of aquaculture.

#### Interaction with the environment

In 1995 PRADEPESCA undertook a study for the territorial management and development of marine shrimp. (Currie, J. 1995); the document recognizes the potential for the development of between 3 000 to 4 000 hectares for shrimp farming. Of these, 2 000 hectares would be located in Jiquilisco Bay as long as the monitoring assessment programme does not show negative effects on the environment. Since salt works have not been yet converted into shrimp ponds, and extensive areas are still utilized for artisanal farming of shrimp, environmental restraints have not been imposed that could constitute a limiting factor for the development of shrimp culture.

#### Credit

Even though lines of credit for aquaculture have been in place, producers are restrained in their capability to comply with the requirements to gain access to such funds since they normally lack the guarantees or collateral required by the financial system. This deeply affects the growth of production units located in leased national lands and waters which cannot be pledged as collateral.

Cable 3.1 SWOT Analysis of Tilapia IndustryStrengths	Opportunities
<ul> <li>There is existence of strong effort to organize the tilapia sector</li> <li>The tilapia coming from aquaculture has great acceptance in local and regional market</li> <li>It is a healthy product, and there is a technical assistance and experience for the culture</li> <li>There is good quality of water resources, because of the size in territory it easy to get access to raw materials</li> <li>The activity is profitable and assures return of investment</li> <li>Technical cooperation that improves the development of the culture</li> </ul>	<ul> <li>Growing local market</li> <li>Potential international markets</li> <li>There is institutional interest on the production of tilapia</li> <li>There is space to improve employment</li> <li>Improve quality life of family producers</li> <li>Training in the control of cost production</li> <li>Give added value to the product</li> <li>There is the chance to create a brand for tilapia products, would be a distinctive of quality</li> <li>There are innovative methods to enhance profitability in tilapia culture like the relation of Tourism - Tilapia Aquaculture</li> </ul>
Weakness	Threats
<ul> <li>There is no existence of funds for environmental impact studies</li> <li>Unorganized commercialization and no coordination between aquaculture producers to manage market</li> <li>Producers not related to calculate costs of production therefore it is difficult to reduce costs</li> <li>There are unknown benefits of having a brand</li> <li>There is no existence of adequate and good quality equipment for Tilapia culture</li> <li>The producers have not worked in the confinement between production, process and commercialization</li> </ul>	<ul> <li>Natural Disasters</li> <li>Failure of credits or funds for the sector</li> <li>High costs on environmental impact studies</li> <li>Confusion of consumers between Cultured tilapia and Silvestre tilapia</li> <li>Spread of delinquency</li> <li>Destruction of the caudal rivers and reduction of aquifers</li> <li>the sudden existence of sickness in the culture</li> <li>bad quality feed stuff</li> <li>the increase of price on feed stuff</li> <li>bad tilapia genetics in tilapia stocks</li> <li>lack of maintenance on the access roads</li> <li>Lack of technicians in the area</li> </ul>

• There is no existence of good	<ul> <li>Susceptibility of plagues and</li> </ul>
planning of sowing and production	sickness in tilapia
• There is no monitoring plan for the	<ul> <li>Inefficient quality inputs</li> </ul>
sustainability and quality on water	<ul> <li>Lack of promoting to population to</li> </ul>
resources	consume Tilapia, where 🔬n be
• Require of consolidation of the	shown the benefits of the nutritional
organization of producers	advantages
<ul> <li>Lack of business education</li> </ul>	<ul> <li>Lack of credit lines</li> </ul>
<ul> <li>No formalized accounting</li> </ul>	Climate change

Source: based on information from Tercer informe técnico MINEC 2013

With this results we can determine that the resources available inside El Salvador can improve the quality of life of some families and enforce the aquaculture, some of the direct benefits found in this study are as follow:

- a) Employment
- b) Distribution
- c) Health

Some of the indirect benefits found are:

a) Education

In terms that opportunities increase in rural areas, child labor will be reduced, in the way that parents that satisfied their needs could send its Childs to school.

b) Basic services

The coming of a company to a rural area takes an improvement in services of transport, electricity, illumination, water.

c) Substitution in imports

In 2010 77 tonnes of fish were imported in El Salvador, hence the implementation or analysis of this study could help to satisfy this situation.

Tilapia is produced using a wide variety of production systems determined by the socioeconomic characteristics of the producer. As Molnar et al. (1996:9) stated, "The kind of technology used is closely linked to the socioeconomic circumstances of the farmer, as the intensity of production often corresponds to the amount of capital investment (Molnar et al. 1996:9)." Consequently, the proper understanding of tilapia culture compels the analysis of the socioeconomic factors using multiple sources of data. However, the task is not easy, since in aquaculture, quantitative and qualitative data usually are unavailable because aquaculture is in its early stages of development (Engle et al. 1997).

Cage production is an intensive management system that facilitates the use of water bodies unsuitable for conventional production systems that require draining or seining for the period of harvest (Lazur 2000). Thus, cage culture makes possible the exploitation of public or communal water reservoirs, lakes, irrigation systems, village ponds, rivers, cooling water discharge canals, and estuaries (McGinty & Rakocy 1989, Watanabe et al. 2002). Other economic advantages of cage production over pond production are that the level of initial capital investment is low compared with open ponds (Watanabe et al. 2002), and that by concentrating fish, the farmer has better control over feeding and harvesting. However, the disadvantages include higher risk of poaching and water quality problems, and reliance on commercial feeds s (Lazur 2000, Watanabe et al. 2002).

The study has several limitations given the nature of the data source. In general, producers do not keep written records of production costs, sales, and in most cases do not verbalize perceptions regarding the opportunity cost of land and other assets. FAO (1996:35) noted, "Because the products of small-scale rural aquaculture are only partially marketed, and objectives relating to the production of fish are only part of the story, quantification is inherently problematic." Small producers, in fact, only market a fraction of their production and do not keep.

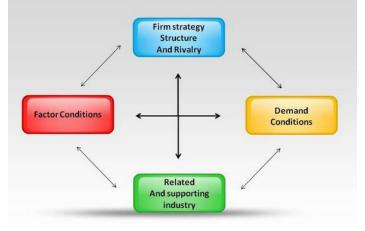
# **Development Strategies**



## 4.1 Porter's Diamond Model

Offers a model that can help understand the competitive position of a nation, enables a better understanding of needs and desires of a home country demand, can help shape the attributes of products and creates pressure for innovation and quality. The concept is shown in Figure 4.1.

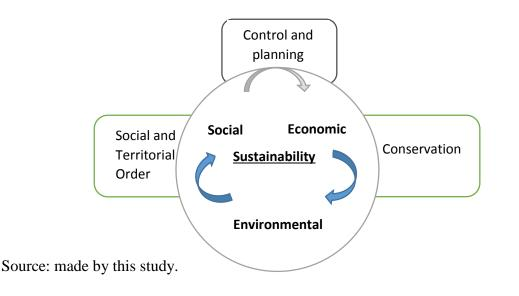
Figure 4.1 . of Porter's Diamond Model



Source: Porter (1991)

The development of the aquaculture sector, dedicated to the production of Tilapia in El Salvador implies a series of strategic actions that must go in a concatenated manner that allows the sustainable development. It means that trough programed management natural resources should be used properly, it is also necessary to obtain the base and orientation to make the technological changes of producer and institutions in the government, that would assure the economical befits of the population without affecting the environment. The sustainability in the sector depends on including at least three components: economic sustainability, Social and Environmental. Each of this components counts with determining characteristics: Human capital, natural resource and economic capital that it is generated through the activity. The adequate interaction and regulation between this factors it is what allows that the sector properly develops, generating dynamism in the regional and national economy. Sustainability is a key point in development, must be accomplished through planning and controlling producers to take care natural resources, in a way that there is well usage of natural resources without impacting negatively the nature but as well that allows appropriate economic use.

Figure 4.2 Sustainability Chart



#### **Factor conditions**

Land, location, natural resources, labor, local population size. Specific resources in the industry can be created to compensate some of the disadvantages in this factors.

Countries such as El Salvador with growing consumption power had the advantage of the large coastline and also water resources in land. Tilapias are cultivated in all freshwater environments; in cages, in small reservoirs and at an industrial scale. At present, varieties of this species include the grey tilapia, red tilapia and improved varieties for higher meat yields.

Hence the key factor here is the environment were the country is located and the availability of workers for the area, which makes possible the culture of tilapia to develop adequately.

#### **Demand conditions**

In the home market of tilapia can help develop advantage environment, analyzing the trend on the demand of fishery products to innovate faster and create new trends.

Growing consumption power, the country's population is increasing therefore the demand of sustainable food such as tilapia plays an important role. This can be increased by applying new technologies and innovative strategies to promote tilapia sales in El Salvador. The production of tilapia has increased since 2001 when 28.86 tonnes were obtained, to 654.1 tonnes at present as a result of the increment in the number of farming units, particularly cages, and the establishment of an industrial scale farm.

### **Related and Supporting Industries**

Can help produce inputs that are important for innovation and internationalization of tilapia industry. These industries provide cost-effective inputs, but they also participate in the upgrading process, thus stimulating other producers in the chain to apply the same innovative techniques.

Related industries like Shrimp industries in El Salvador are also of great importance for the development of aquaculture, Marine aquaculture mainly consists of the farming of marine shrimp (paneus vannamei) with a program sponsored by the US Agency for international development (USAID) and Tilapia developed by Taiwan ICDF cooperation by establishing marine Net Cage culture, producing all male tilapia fingerlings, and promoting household fish farming for Tilapia. This has stimulated with great extent the production, innovation and development techniques for the industry.

#### **Industry Strategy and Structure**

Constitute the fourth determinant of competitiveness in the industry of fisheries. Set the goals and are managed for important success. Creates pressure to innovate.

- Finance strategic projects
- Strategic positioning in niche markets
- Strategic planning
- Management strategies

### Government

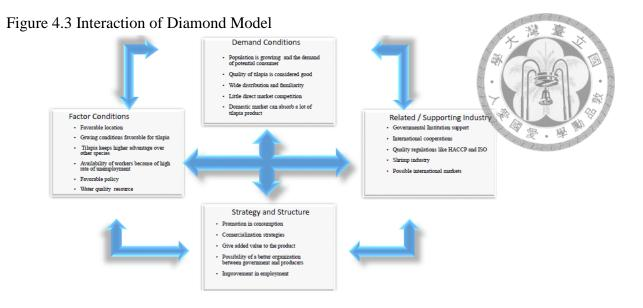
Can influence each of the above four determinants of competitiveness in fish industry. Clearly Government plays important role in the industry because can influence the supply conditions in the home market, and competition. Government interventions can occur at local, regional and national.

### Chance

Events that are occurrences that are outside of control. They are important because they create discontinuities in which some gain competitive positions and some lose.

One of the factors that have contributed to the increment of aquaculture production is investments in tilapia and marine shrimp farming. In 2003 tilapia production represented 57.6 percent of the total fisheries production. For instance the chance of technical assistance from Taiwan cooperation improved significantly the culture of tilapia.

Porter argued that a nation can create a new advanced factor endowments such as skilled labor, a strong technology and knowledge base, government support, and culture. The diamond represents the national playing field that the countries establish for their industries in this case tilapia industry. Each factor works one with another.



Source: Elaborated by this study

# 5.2 Management Strategies

Facilitate the sustainable good growth of the aquaculture sector in the country in a way that allows to increase the local consumption and exports. The niche market for tilapia products is shown in Table 5.1. The goals of development strategies are discussed in the following sections.

Table 5.1	Niche	Markets	for	Tilapia	products
-----------	-------	---------	-----	---------	----------

Prioritized Project	Positioning in strategic high added value niche markets
Tilapia culture in the form of Aquaponics: intensive farming of tilapia and Hydroponic vegetables	This project taps into two niches They would begin to be noticeable in the country and they have their expectations abroad: hydroponic plant production, "Natural" without herbicides or pesticides, and tilapia production "Natural" or green, ie: without use of harmful chemicals

	(antibiotics or chemical dangerous),
	ecological, without impact to the
	environment.
	Both characteristics of products (Fish and
	vegetables) provide added value products.
Laboratory producer of red tilapia	This initiative produces fry red, with a
fingerlings	market value more high in its presentation
	at gutted freshand flaking. Level placement:
	hotels and restaurants means better
	Positions in sales prices.
Study of the capacity of the lake Ilopango	It has no direct commercial value added, but
(environmental impact study)	it has a social benefit.
Implementation of a Megafilther for surface	It has no direct commercial value added, but
water treatment for use aquaculture in	it has a social benefit.
irrigation district Atiocoyo, in San Pablo	
Tacachico	
Collection center and processing room	This service can position the product
Tilapia	in international markets to meet
	the required standards.
Source: Tercer informe técnico MINEC 2013	

Source: Tercer informe técnico MINEC 2013

### 1. Establishment of a unique policy of authorization and legislation of aquaculture projects.

It shall be looked a way into the bureaucratic system to accomplish the authorization and legislation of the ongoing aquaculture projects as well as new projects. The regulation of the producers is desirable to be in ways flexible and accessible in a way that users comply with the institutional requirements of authorization.

To make effective this policy must be realized a Focus Group of Governmental authorities related to the sector, as mention above this are: CENDEPESCA, MARN, MAG, MINEC through the Direction of production chain, FIAGRO and others.

#### 2. Establishment of quality in production

Should be installed an institutional governmental system of support in aquaculture production that establish the development of quality as a usual practice, under the focus of sustainable production.

The mentioned above institutions must implement good practices of management and accounting in the costs, as well as norms like traceability, quality and health, environment conservation. This goal should be accomplished through trainings, courses theory/practice, demonstrations and conferences dictated by national or foreign experts in the subject.

#### 3. Development of volumes of production

This must support the producers with the facilities needed according to the rules of the governmental financial system that could allow access to credits, guarantees and funds of investment. Annually the national bench of development and the governmental bench must promote the access to credit between the aquacultures and the same way stimulate the consulters for the assistance in financial demands on the sector.

#### 4. Implementation of an innovation sector system

This must as well be implemented by the above mentioned governmental institutions, there must be an innovation system that detached new methodologies of aquaculture production of intensive type and introduce new marine species.

### 5. Export promotion

Activities should be provided for the determined aquaculture sectors and adequate partners finish the formalization of a productive cluster of Tilapia growers and its industrial processing with export capacity. The development of clusters to allow purchase of inputs and conjunct with sales for its members, this can help understand the clusters that can be formed in the production and function.

#### **Project strategy description**

Given the fact of the demand of new products and presentation, the producer requires the development of a national strategy that targets the development of capacity on innovation, which should focus in the improvement in quality of harvest, not only in Tilapia; but also in other species, to the improvement in the efficiency of the productive process of fattening or import and implementation of technology used for the growing of aquatic species or as well give added value to the production through processing.

Techno-productive renovation at a national level must become a reality, it can be accomplished through a series of trainings which should be aimed towards:

- 1) Knowledge transfer in good practices of growing and post-harvest
- 2) Good practices in management
- 3) Cost accountings
- 4) Standards for quality and traceability
- 5) Health and sanitation
- 6) The well maintenance of cold chain during transport and processing
- 7) Compliance of international standards in sanitation, traceability and safety of tilapia
- 8) Aquaculture and its implications in the environment

In the governmental sector to national aquaculture it should be provided the facilities that could allow:

- The import seed stock specialized for the production of fillets or red varieties, genetic improvement in breeders to produce fry tilapia specialized in production of fillets, of fast growing and low feed conversion
- The establishment of a monitoring program for population health (preventive and curative medicine) and health and safety of the processed products.
- 3) Impact monitoring that has aquaculture in the environment.
- 4) The breeding of hydrologic species with impact perspectives in regional and world level, like

for instance freshwater lobster, the pangasius, ornamental fishes, amazon fishes and other

salt water organisms.

Table 4.2 Projects for Technological Renovati	
Prioritized project	Represented technological renovation
Tilapia under in the form of aquaponics: intensive tilapia culture and hydroponic vegetables	Implies the production of tilapia of intensive type, the polyculture of fishes and organic vegetables of hydroponic type. The intensive type production but respectful to
	environment would be implemented producing natural tilapia. Free of hormones, with high added value and obtaining vegetables that are produced organically with export quality and for national consumption that has been produced in a sustainable way and friendly to environment.
Production lab of red fry tilapia	Innovation to product to market (red tilapia), intensive production of fry tilapia, and genetic production of all-male fry tilapia without use of hormones or genetically modified organisms (GMO). Possess a high added value as an export product.
Study of the capacity of the lake Ilopango (Environmental impact study)	With the results obtained from the study a sustainable resource usufruct will be held, using it properly for tilapia under the cage system methodology, without impairing the resource or making sure of healing the adverse effects of other industries or the

Table 4.2 Projects for Technological Renovation	1
---	---

	pressure that the population wield on the water resource.
Implementation of a mega filter for the	With the water treatment that will be used
treatment of superficial waters for the use in	for the culture, its envisioned that the
aquaculture in the irrigation district of	conditions for it should not affect the quality
Atiocoyo, in San Pablo Tacachico	of the product.
Collection center and processing room	Would apply a processing technology and methodology that shall be a standard and with necessary quality for internal consumption and for export. Shall be governed under the standards of manufacture facilities such as: Traceability, HACCP, salubrity, ISO and others.

Source: Tercer informe tecnico MINEC (Ministry of Economy 2013)

This implies the realization of the ties between the different chain links and inside a relation buy-sale and cooperation.

The vertical links are the ones that happens between the different links of the chain related with buy-sale. The integration of the continental marine chain of tilapia or other species in the country, must happen through the establishment of a series of programs, as follows:

- Modernization program of production technologies, under which the managed aquaculture stations of CENDEPESCA and with advice of the technical mission of Taiwan, establish innovative methodologies to be displayed for public (Geomembranes, Aeration and others).
- 2. Introduction of new marine species program, to venture and innovate in alternative markets and with products that has high acceptability between the consumers. Such as pangasius, Pacu, marine fishes, ornamental fishes, etc.
- 3. **Credits with Aquaculture destine program that** allows mechanization of aquaculture to a productive and transformation level of the product in order to obtain

products with high added value.

The above mentioned strategies allows producers to initiate joint operations to gain significant reduction in production costs and in long term by doing this would allow joint commercialization, allowing required volumes of production establishedby wholesales buyers in the exterior (MINEC 2013)

Tilapia keeps a high advantage over other species which is based in its wide distribution and familiarity among aquacultures, this is because its adaptation to low protein intake consumption and can be developed using grain diet. The tilapia occupies market niches among consumers as white cultured freshwater fish and so far they have had little direct market competition with other species due to its characteristics of few bones and delicate flavor.

Likewise revised projections indicate a continued trend to increase worldwide production, which involves making certain types of processing provide additional value to the fresh whole presentation. Tilapia can be processed as gutted whole fish mainly in its varieties of red color or the gray color varieties to be destined for consumption or whole fillets.

To produce fillets the process is relatively simple, the fish scales are removed integers and small spines on the rib steaks box. Whole gutted fish usually pays about 80% of body weight. Filet yield falls to 33%. The flesh is white with some red coloring on the sideline.

In some Asian countries fillets are treated with carbon monoxide to maintain appearance of freshness when frozen, however this practice is prohibited in Europe. Tilapia is typically exported to the United States whole gutted frozen fillets without skin or fresh fillets, the latter presenting the most appreciated by producers for the market price. The meat has a texture flakes and a mild flavor. The breaded, seasoned or spicy steaks represent tilapia products with higher added value for mass distribution,

Although additional products as nuggets and fish fingers are continually being developed. Submissions leading to marketing in the country and abroad are:

Presentation	Featured product height / weight	Offered Quality
Fresh whole gutted	350-500	Fresh and Frozen
Fresh fillet	100 - 200-500	Fresh
individually wrapped frozen	100-200-500	Frozen
Brand bag frozen fillet	100-250	Frozen with packaging
Frozen steak seasoned individually wrapped	100-200-500	Frozen with packaging
Nuggets	500-1kg	Frozen with packaging
Fish fingers	1 kg	Frozen with packaging

Table 4.3 Suggested tilapia Presentation with Offered Quality

Source: Tercer informe tecnico MINEC 2013



TITS DE CASS ELLAN, 587g)

Tilapia tenders

Tilapia Fillets

The specially selected and referred to in this study is focused on primary processing in the form of whole fish gutted for Tilapia and red posing as tilapia fillets to the gray

The finished products were marketed alternatively in the domestic market while the product is positioned to subsequently export to the United States or European Union.

### **Commercialization Strategy**

- To strengthen partnership
- Registration, promotion and give prestige to the brand
- Reduce and facilitate procedures for the export of products and imports of production inputs.
- Develop collection centers first- or second-level, well-differentiated (or a process plant) to maintain quality of the harvested products
- Development of domestic, regional and international markets
- Implement compliance with quality regulations necessary for getting safe products to any market
- The domestic market can absorb as much product, but is needed a campaign to promote consumption.

## 4.3 Finance Strategy

The strategy to finance the strategic projects may have different sources of funds: Own and External. Own funds are originated from the company's own capital or individuals grouped in an association. External funds are considered: Capital from a bank line of credit, grant funds or partially reimbursable or from donation. Funds from credit earned through credit lines Banking government: Agricultural Development Bank (BFA)

Available destinations are:

a) Working capital

b) Capital investment:

i. Acquisition of machinery and equipment, furniture and installation.

ii. Improvements and / or modernization of infrastructure.

The funding available in the BFA can be up to 100% working capital and up 80% of investment capital and the guarantee can be of type: Mortgage, pledge, firm solidarity and can complemented by guarantee funds. The payment for loans depends on the ability of the client, rotary lines can be up to 180 days while declining lines can be monthly, bimonthly, quarterly and even semi. The grant funds are from financial support from friendly countries or government programs. Countries and organizations that support developing sectors of the country are:

Country	Institution
Germany	GIZ(Deutsche Gesellschaft fur Internationale Zusammerbeut)
Brazil	ABC(Agencia de cooperacion Brasileña)
Canada	ACDI (International Agency for the international development)
Korea	KOICA (International cooperation agency of Korea)
Spain	AECID ( Agencia Española de Cooperacion International para el Desarrollo)

Table 4.4 Possible Institutions that can grant funds for financial support

Source: Tercer informe técnico MINEC 2013



United States	USAID (United States Agency of International Development)		
Japan	JICA (Japan International cooperation Agency)		
Luxemburg	LUX- Development		
Sweden	ASDI ( Agency of International Development )		
Switzerland	COSUDE ( Agencia Suiza para el desarrollo)		
Taiwan, ROC	Technical Mission of Development of Taiwan		

# Chapter VI

# Conclusions



Tilapia Aquaculture in El Salvador could play an important role in terms of national economy, job opportunities and food security. This study aims to analyze development strategies for tilapia production in order to maximize and to increase added value to the commercial chain, in a way to increase exports and open new markets worldwide. The study applies a descriptive macro approach of SWOT analysis and Porter's Diamond model, which is based on secondary data sources.

In El Salvador should be of great importance the promotion of aquaculture for the rural development with a program for family aquaculture, in which should be designed so as to provide food safety and a strong income for low-income families. The design of initiatives, models or prototypes of small scale production would allow the elaboration of food to fight against poverty and hunger in the fields. This study propose the projects that shall be supported by the institutions and production chain direction takes into consideration the following technologic projects:

Table 5.1 Integration of the Prioritized Projects		
Prioritized project	Integration	
Tilapia under in the form of aquaponics: intensive tilapia culture and hydroponic vegetables	This highly innovative system, vertically integrates in the chain with the fry production lab and once the product finish its cycle of fattening, can go through the processing plant to be subsequently sold.	
Production lab of red fry tilapia	This project achieves integration with the added value link, the aquacultures dedicated to fattening and improves quality guidelines of the product (Fry tilapia).	
Study of the capacity of the lake Ilopango (Environmental impact study)	Accomplish the horizontal integration between tilapia producers under the cage methodology, where allows that a natural resource could be used for sustainable production. The study vertically allows that the processing link has more safety in sales where it makes sure a safe destine of the culture water.	
Implementation of a mega filter for the treatment of superficial waters for the use in aquaculture in the irrigation district of Atiocoyo, in San Pablo Tacachico	The same way of the study case, this project gains the horizontal integration of a group of producers that make usage in a sustainable way of the natural resource and vertically to foresee culture conditions in a healthy and safe way.	
Collection center and processing room	In this project it is performed the integration of a diverse amount of producers associated to the project or not, and that would make use of the collection center as well of the processing room, to allow the performance of an activity that will allow gain added value to the base product obtained. The project vertically integrates the link, when it provides facilities for marketing between the link of production (fattening) and the marketing (sales).	

 Table 5.1
 Integration of the Prioritized Projects

Source: Suggested integration by this study

The strategic actors of the value chain in Aquaculture must agree on each other for the resolution of the problems, work in conjunction for its resolution and establish a consensus with producers over the years of the production chain.

The main institutional actors that must work in conjunction to resolve the problems from a different point of action and regulation are the regulation government/institutions:

- Ministerio de Agricultura y Ganaderia (MAG) (Ministry of Agriculture) and Centro de Desarrollo de la Pesca y la Acuicultura (CENDEPESCA) Center of fishery and Aquaculture development), because of its actions involved as regulators if the seed production activity, feeding, process and commercialization
- 2) Ministry of Environment and Natural Resources (MARN) because of its activity protecting the environment and the activities that influence in its conservation.
- Ministerio de Economia (MINEC) (Ministry of Economy), through the chain direction and vision in the development of the sector.

The general vision to planning is the structuration of common goals, for the establishment of a development policy in the aquaculture sector. In this way there will be established realistic goals to be accomplished. With strategies that can generate a more adequate impact that can improve the competitiveness of the sector.

In the regional market, El Salvador has penetrated the Guatemalan market, and has placed more than the 60% of production, the prices set for the country are around US \$ 0.90 and it is placed in the Guatemalan market at US \$ 1.70.

In this case, safely El Salvador competes with a product with Honduras (the big Central American producer), but it is possible that with distance factors between production centers, risk on the road, or price as well to become determinants for the small producers and middle producers.

Regrettably we walk with low confident, there is a lot of production being compromised with this market, it is necessary to give importance to the market. Wholesalers manage prices and it is necessary to open up to competitiveness. The commerce as handles, it is a perverse commerce, limit the probabilities of producers to compete freely, if they are willing or allow other buyers that take participation in the business, it should facilitate the procedure.

The location of the country in natural disaster occurrence areas and the high levels of vulnerability constitute high risk scenarios that have adversely affected the development of aquaculture. In several LAC countries, feed manufacturers also play an important role in financing aquaculture activities by accepting delayed payments coinciding with the industry's cash flow.

This is an extremely relevant issue, as feed expenses are the main component of production costs in most cases, particularly with fish demanding expensive high-protein diets. Banks, whose policies vary widely within the continent. These agents are generally reluctant to finance projects considered risky, for example in the case of small-scale farming. This means that money made available to them may be very costly or at times unavailable. In the latter case, governments interested in aquaculture development may indirectly help by easing guarantees normally required in these circumstances, or with some type of subsidy to lessen the reluctance of banks to finance these initiatives. These could be good mechanisms to assist the small-scale sector.

# References.

- Aquaculture Outlook (2005) Electronic Outlook Report from the Economic Research Services. USDA, United States Department of Agriculture, LDP-AQS-21.
- Asamblea Legislativa. (2001). Ley general de Ordenación y Promoción de la Pesca y la Acuicultura. Decreto Legislativo Nº 637, San Salvador, El Salvador
- Banco Multisectorial de Inversiones. (2004). From Ministerio de Economia, Memoria de Labores. San Salvador El Salvador.
- Bowman, D. (1972). Historia de la Piscicultura de El Salvador. Servicio Piscícola.Dirección General de Recursos Naturales Renovables. Ministerio de Agricultura y Ganadería
- CENDEPESCA. (2000). Anuario de Estadísticas Pesqueras. Ministerio de Agricultura y Ganadería. From Centro de investigación de pesca www.Cendepesca.com,/ San Salvador, El Salvador
- CENDEPESCA. (2004). Datos de Estaciones de Acuicultura. Ministerio de Agricultura y Ganadería. From Centro de investigación de pesca www.Cendepesca.com, San Salvador, El Salvador
- CENDEPESCA. (2014). Indicadores Relacionados con la Pesca y la Acuicultura. Ministerio de Agricultura y Ganadería. San Salvador, El Salvador
- CENDEPESCA. (2004). Código de Ética de la Pesca y la Acuicultura de El Salvador. Ministerio de Agricultura y Ganadería. San Salvador El Salvador
- CENDEPESCA. (2004) Anuarios de Estadística Pesquera 2001, 2002 y 2003. Ministerio de Agricultura y Ganadería. San Salvador El Salvador
- CENTREX. (2004). Registro de datos de exportación de productos pesqueros. Banco Central de reserva de El Salvador.
- Cheng, Hsiang-tai (1988). Demand analysis of fresh and frozen finfish and shellfish in the United States. American Journal of Agricultural Economics 70(3), pp. 533-542.
- Cuyvers, L., P. De Pelsmacker, G.Rayp, & I.T.M. Roozen (1995). A decision support model for the planning and assessment of export promotion activities by government export

promotion institutions-the Belgian case. International Journal of Research in Marketing 12, pp. 173-186.

- Currie, J. (1995). Ordenación y Desarrollo del Cultivo de Camarón Marino en El Salvador. PRADEPESCA. Convenio UE/90/09.
- Deaton, Angus & Muellbauer, John (1980). An almost ideal demand system. The American Economic Review, 70(3), pp. 312-326.

DGSVA. (2004). Base de Datos de Importación de Concentrados. Ministerio de Agricultura y Ganadería. El Salvador

- DGSVA. (2005). Oficina de Registro y Fiscalización. Base de datos importaciones de la Oficina de Registro. Ministerio de Agricultura y Ganadería.
- Dirección de Economía Agropecuaria. (2004). *Anuario Agropecuario. Ministerio de Agricultura y Ganadería.* Reporte de producción nacional de concentrados.
- Dirección General de Estadística y Censo. (2004). Estadística Demográfica, cantidad de Hogares en pobreza extrema. Ministerio de Economía. El Salvador
- Eales, James, Catherine Durham, & Cathy R. Wessells (1997). Generalized models of Japanese demand for fish. American Journal of Agricultural Economics, 79, pp. 1153-1163.
- FAO. (1997). (Food and Agriculture Organization) Fisheries and aquaculture in Latin America and the Caribbean: situation and outlook in 1996. FAO Fish. Circ. No. 921, 67 pp.
- FAO. (2000). FISHSTAT (Food and Agriculture Organization), Fish Statistics *Plusversion2.3.http://www.fao.org/fi/statist/fisoft/fishplus.asp.*
- FAO. (2001). Report of Regional Workshop on Small-scale Rural Aquaculture in Latin America. COPESCAL ad hoc meeting in Temuco, Chile, 9-12 November, 2000. FAO Fish. Rep. No. 631, 15 pp.

FAO.(2009). (Food and Agriculture Organization) *Fisheries and Aquaculture Circular No.* 1061/3, *El Salvador*.

Fonticiella, D.W., Arboleya, Z. & Dias-Perez, G. (1995). *Restocking for aquaculture fisheries management in Cuba. FAO Fisheries Department, Rome, 48 pp.* 

- MINEC. (2010). Desarrollo de la cadena de valor para los productos de acuicultura continental y sus derivados. Modelo productivo para la mipyme acuícola. El Salvador
- NMFS (2006) NMFS Trade Query: Monthly-Single Product By Country. National Marine Fisheries Service. Fisheries Statistics and Economics Division. [online] http://www.st.nmfs.noaa.gov/st1/trade/annual\_data/TradeDataAnnualProductCou ntry.html [cited on 8 August2015].
- Seale, J.L., Jr., Marchand, M.A, & Basso, A. (2003) Imports versus domestic production: A demand system analysis of the U.S. red wine market. Review of Agricultural Economics 25, pp. 187-2002.
- Siegert, P. (1999). Future of aquaculture in Latin America in 2005. Aquaculture '99, Vol. 1, p. 466-470.
- Sugunan, V.V. (1997). Fisheries management of small water bodies in seven countries in Africa, Asia and Latin America. FAO, Rome, FAO-FIRI-C933, 149 pp.
- USAID (2003) United States Association Nicaragua Country Plan: In Support of the Central America and Mexico Regional Strategy 2003-2008, August. [online] http://www.usaid.org.ni/pdf/countryplanpublic.pdf